

NC DEPARTMENT OF HEALTH AND HUMAN SERVICES

ROY COOPER • Governor MANDY COHEN, MD, MPH • Secretary MARK PAYNE • Director, Division of Health Service Regulation

VIA EMAIL ONLY

May 5, 2021

Terrill Johnson Harris TJHarris@Foxrothschild.com

Exempt from Review

1	
Record #:	3555
Date of Request:	April 28, 2021
Facility Name:	Scotland Memorial Hospital
FID #:	933446
Business Name:	Scotland Memorial Hospital, Inc.
Business #:	1638
Project Description:	Replace existing MRI scanner
County:	Scotland

Dear Ms. Harris:

The Healthcare Planning and Certificate of Need Section, Division of Health Service Regulation (Agency), determined that the above referenced project is exempt from certificate of need review in accordance with G.S. 131E-184(a)(f). Therefore, you may proceed to acquire without a certificate of need the Siemens Magneton Sola MRI scanner, serial number to be determined to replace the Toshiba Titan MRI scanner, serial number 53A0892009. This determination is based on your representations that the existing unit will be sold or otherwise disposed of and will not be used again in the State without first obtaining a certificate of need if one is required.

It should be noted that the Agency's position is based solely on the facts represented by you and that any change in facts as represented would require further consideration by this office and a separate determination. If you have any questions concerning this matter, please feel free to contact this office.

Sincerely,

Danze MSapout

Tanya M. Saporito Project Analyst

faturnah Willoon for

Lisa Pittman Acting Chief, Certificate of Need

cc: Radiation Protection Section, DHSR Construction Section, DHSR

NC DEPARTMENT OF HEALTH AND HUMAN SERVICES • DIVISION OF HEALTH SERVICE REGULATION HEALTHCARE PLANNING AND CERTIFICATE OF NEED SECTION

LOCATION: 809 Ruggles Drive, Edgerton Building, Raleigh, NC 27603 MAILING ADDRESS: 809 Ruggles Drive, 2704 Mail Service Center, Raleigh, NC 27699-2704 https://info.ncdhhs.gov/dhsr/ • TEL: 919-855-3873



230 N. Elm St. Suite 1200 Greensboro, NC 27401 Tel (336) 378-5200 Fax (336) 378-5400 www.foxrothschild.com

TERRI HARRIS Direct No: 336.378.5383 Email: TJHarris@Foxrothschild.com

April 28, 2021

Lisa Pittman, Assistant Chief Lisa.Pittman@dhhs.nc.gov Tanya Saporito, Project Analyst tanya.saporito@dhhs.nc.gov Healthcare Planning and Certificate of Need Section Division of Health Service Regulation NC Department of Health and Human Services 2704 Mail Service Center Raleigh, NC 27699-2704

Re: <u>Notice of Exemption for Renovation Pursuant to N.C.G.S. § 131E-184(g) and</u> <u>Replacement Equipment Pursuant to N.C.G.S. § 131E-184(f)</u>

 Facility: Scotland Memorial Hospital Project
 Description: Replace Surgical Suite and Renovate Front of Hospital and Replace MRI Scanner
 County: Scotland
 FID #: 933446

Dear Lisa and Tanya:

We are writing on behalf of Scotland Memorial Hospital, Inc. ("Scotland") to give prior written notice pursuant to N.C. Gen. Stat. § 131E-184(g) and N.C. Gen. Stat. § 131E-184(f) that Scotland plans a major renovation of the first floor of its existing hospital that will include renovations to its existing imaging suite and a replacement MRI scanner. This letter confirms that Scotland's first floor renovation project and replacement MRI both meet the requirements to be exempt from CON review.

A Pennsylvania Limited Liability Partnership



Lisa Pittman, Assistant Chief Tanya Saporito, Project Analyst April 27, 2021 Page 2

Replace Surgical Suite and Renovate Front of Hospital

The sole purpose of Scotland's first floor renovation project is to renovate, replace, and expand portions of its existing health service facility located on its main campus. Specifically, Scotland plans to construct new space on the back of the hospital to replace all of its existing operating rooms and to renovate its imaging suite, expand its lab and pharmacy, and create a new entrance and reception area for outpatient registration and waiting in existing space.

Scotland is located at 500 Lauchwood Drive, Laurinburg, North Carolina. Copies of its 2021 License and License Renewal Application are attached as <u>Exhibit 1</u>. This location is the main campus for the licensed health service facility where it provides clinical services. Gregory C. Wood is the President and Chief Executive Officer, and his office is located on the main campus. His role includes the exercise of administrative and financial control of the Hospital and the grounds and buildings adjacent to the main hospital building. Scotland's administration, finance, and medical records departments are currently located on the first floor of the main hospital building and will be relocated to space adjacent to the main hospital building to make room for the renovation of the front part of the hospital.

The site of the proposed renovations is the existing, main hospital building. A site plan drawn to scale identifying the main hospital building is attached as <u>Exhibit 2</u>. Only the main hospital building will be renovated and expanded as part of this project. Conceptual drawings of the planned renovations are attached as <u>Exhibit 3</u> to show each area to be renovated.

Scotland's goal is to enhance the care it provides to the citizens of Scotland County. The construction of new space for the operating rooms will enable Scotland to modernize its surgical suite. The current operating rooms, pre- and post-operative space, and support space are outdated and undersized for the equipment, new technology, and personnel needed. The total number of operating rooms will remain the same as a result of this project. At the front of the hospital on the first floor, Scotland also plans to renovate and update the space used for lab, imaging, pharmacy, and outpatient waiting and registration to enhance patient care, the patient experience, and the efficient use of space.

The total cost to Scotland for the first floor renovation project will exceed \$2 million and is currently estimated to be \$40 million, which includes the cost of design, construction, furniture, fixtures, and other miscellaneous costs. We do not yet have a detailed breakdown of the costs to enable us to complete a capital cost estimate form, but we estimate that the cost of the construction of the new surgical suite to be approximately \$20 million, the cost of the renovation of the front



Lisa Pittman, Assistant Chief Tanya Saporito, Project Analyst April 27, 2021 Page 3

of the hospital, including the imaging suite, to be approximately \$10 million, and the cost of furniture, fixtures, and equipment to be approximately \$10 million.

The first floor renovation project does not include a change in bed capacity as defined by N.C. Gen. Stat. § 131E-176(5), the addition of a health service facility, an increase in the number of operating rooms or gastrointestinal endoscopy rooms, the acquisition of major medical equipment, a change in a CON approved project, or any other new institutional health service for which a CON would be required.

Replace MRI Scanner

Scotland also plans to replace its existing MRI scanner with comparable new equipment pursuant to N.C. Gen. Stat. § 131E-184(f). The existing MRI scanner is located in Scotland's main hospital building on the main hospital campus in Laurinburg. See Exhibit 1. The existing MRI scanner was purchased in 2010 pursuant to the CON attached as Exhibit 4.¹ The existing MRI scanner needs to be replaced due to age, outdated technology, and increasing maintenance challenges. The existing MRI scanner at Scotland is a Toshiba Titan 1.5T, and it is currently in use as shown on Exhibit 1, page 17. The existing MRI scanner will be removed and disposed of out of state when the replacement MRI scanner is installed.

The existing MRI scanner will be replaced with a new Siemens Magnetom Sola 1.5T MRI scanner. The replacement MRI scanner is comparable medical equipment pursuant to 10A N.C.A.C. 14C.0303 because it will not be used to provide a new health service. It will be used for the same diagnostic purposes as the existing equipment. Please refer to <u>Exhibit 5</u> for the chart comparing the existing MRI scanner with the replacement MRI scanner. A copy of the Siemens quote is available for your review upon request.

The preliminary estimate for the replacement MRI scanner is \$1,850,000. In addition, renovations to the existing imaging suite will be necessary to install and make operational the replacement MRI scanner. The total cost to acquire, install, and make operational the replacement MRI scanner is estimated to exceed \$2 million, but we do not yet have a detailed breakdown of the construction and installation costs to enable us to complete a capital cost estimate form.

¹One of the holders of the CON, Scotland MOB, LLC, has been dissolved and no longer exists. Scotland Memorial Hospital, Inc. is operating the MRI scanner at 500 Lauchwood Drive, Laurinburg, pursuant to this CON.



Lisa Pittman, Assistant Chief Tanya Saporito, Project Analyst April 27, 2021 Page 4

Conclusion

Based on this letter and the attached documentation, we look forward to receiving your letter confirming that Scotland's proposed renovation, replacement, and expansion of the first floor of its existing, licensed hospital on its main campus is exempt from certificate of need review pursuant to N.C. Gen. Stat. § 131E-184(g) and that its replacement of its existing MRI scanner is exempt from certificate of need review pursuant to N.C. Gen. Stat. § 131E-184(g). We also ask that you expedite your review of this exemption notice letter to facilitate Scotland's efforts to obtain bond financing for the project. The bond financing schedule is the reason for the submission of this exemption notice letter before detailed construction cost estimates are available.

Please let me know if you have questions or need any additional information about the first floor renovation or the replacement MRI scanner.

Very truly yours,

Terrill Johnson Harris

TH:mpp

Enclosures

cc: William R. Purcell II (w/enclosures)

EXHIBIT 1

State of North Earoling Bonartment of Mealth and Muman Services Department of Health and Human Services

Division of Health Service Regulation

Effective January 01, 2021, this license is issued to Scotland Memorial Hospital, Inc.

> to operate a hospital known as Scotland Memorial Hospital

located in Laurinburg, North Carolina, Scotland County.

This license is issued subject to the statutes of the State of North Carolina, is not transferable and shall remain in effect until amended by the issuing agency.

> Facility ID: 933446 License Number: H0107

Bed Capacity: 104 General Acute 97, Rehabilitation 7,

Dedicated Inpatient Surgical Operating Rooms:1Dedicated Ambulatory Surgical Operating Rooms:0Shared Surgical Operating Rooms:5Dedicated Endoscopy Rooms:2

Authorized, by:

Secretary, N.C. Department of Health and Human Services



Director, Division of Health Service Regulation

[JAN 2 0 2021

North Carolina Department of Health and Human Services Division of Health Service Regulation Acute and Home Care Licensure and Certification Section Regular Mail: 1205 Umstead Drive 2712 Mail Service Center Raleigh, North Carolina 27699-2712 Overnight UPS and FedEx only: 1205 Umstead Drive Raleigh, North Carolina 27603 Telephone: (919) 855-4620 Fax: (919) 715-3073

For Official Use Only	
License # H0107	M
FID #: 933446	1
PC Date	
	1

edicare # 340008 26 24

License Fee:

\$2,270.00

2021 HOSPITAL LICENSE RENEWAL APPLICATION

17

Legal Identity of Applicant: <u>Scotland Memorial Hospital, Inc.</u> (Full legal name of corporation, partnership, individual, or other legal entity owning the enterprise or service.)

Doing Business As

(d/b/a) name(s) under which the facility or services are advertised or presented to the public:

PRIMARY: Other: Other:	Scotland	Memorial Hospital		
Facility Mailing Ad	ldress:	500 Lauchwood Di	rive	
		Laurinburg, NC	28352	Application Rec'd Date 1-7.0-7.1
Facility Site Addres	55:	500 Lauchwood Dr		Fee Paid-Ck # 0 000 29 38 05
County:		Laurinburg, NC Scotland	28352	Amount $\$2,770$
Telephone:		(910)291-7000		Initials
Fax:		(910)291-7029		Obs
Administrator/D Title: President & (Designated agent (in	CEO	Gregory C Wood	ning body (owr	DHSR Acute and Home Care LSC her) for the management of the licensed facility)
Chief Executive ((Designated agent (in	Officer : _ dividual) re	Gregory C sponsible to the govern	Wood hing body (own	Title: <u>President + C EO</u> er) for the management of the licensed facility)
-		for any questions reg <u>w D. Prac</u>		orm: Telephone: <u>(910) 29 -792</u> 0
E-Mail: <u>Ma</u>	tt. Pro	chtescotlo	indheal	1th.org

For questions regarding this page, please contact Azzie Conley at (919) 855-4646.

In accordance with Session Law 2013-382 and 10A NCAC 13B .3502(e) on an annual basis, on the license renewal application provided by the Division, the facility shall provide to the Division the direct website address to the facility's financial assistance policy. This Rule applies only to facilities required to file a Schedule H, federal form 990. Please use Form 990 Schedule B and/or Schedule H as a reference.

1) Please provide the main website address for the facility:

- 2) In accordance with 131E-214.4(a) DHSR can no longer post a link to internet Websites to demonstrate compliance with this statute.
 - A) Please provide the website address and/or link to access the facility's charity care policy and financial assistance policy:

https://www.scotlandhealth.org-financial assistance and stand charges

- B) Also, please attach a copy of the facility's charity care policy and financial assistance policy: Feel free to email the copy of the facility's charity care policy to: <u>DHHS.DHSR.Hospital.CharityCare.Policy@dhhs.nc.gov.</u>
- Please provide the following financial assistance data. All responses can be located on Form 990 and/or Form 990 Schedule H.

Contribution, Gifts, Grants and other similar Amounts (Form 990; Part VIII 1(h))	Annual Financial Assistance at Cost (Form 990; Schedule H Part I, 7(a)(c))	Bad Debt Expense (Form 990; Schedule H Part III, Section A(2))	Bad Debt Expense Attributable to Patients eligible under the organization's financial assistance policy (Form 990; Schedule H Part III, Section A(3))
552,616	3, 194, 791	6,212,355	4,845,637

<u>AUTHENTICATING SIGNATURE</u>: this attestation statement is to validate compliance with GS 131E-91 as evidenced through 10A NCAC 13B .3502 and all requirements set forth to assure compliance with fair billing and collection practices.

Signature:	Matchew	D.	Pracht	Date:	1/19/2026	

» D. Pracht
D

For questions regarding NPI contact Azzie Conley at (919) 855-4646.

Primary National Provider Identifier (NPI) registered at NPP	ES 1457345597
--	---------------

If facility has more than one "Primary" NPI, please provide <u>1902890742</u>

List all campuses as defined in NCGS 131E-176(2c) under the hospital license. Please include offsite emergency departments

Address:	Services Offered:

Please attach a separate sheet for additional listings

ITEMIZED CHARGES: Licensure Rule 10A NCAC 13B .3110 requires the Applicant to provide itemized billing. Indicate which method is used:

a. The facility provides a detailed statement of charges to all patients.

b. Patients are advised that such detailed statements are available upon request.

List Name(s) of Facilities	Address	Type of Business/Service
Maxton Family Practice Center	1001 Dr. Martin King, Jr. Dr. Maxton, NC 28364	Rural Health Clinic
Marlboro Family Practice and Urgent Care	957 Cheraw Street Bennettsville, SC 29512	Rural Health Clinic
Scotland Urgent Care Center	500 Lauchwood Drive Laurinburg, NC 28352	Rural Health Clinic
Wagram Family Practice Center	24420 Mariboro Street Wagram, NC 28396	Primary Care Center
Pembroke Family Practice Center	410-D South Jones Street Pembroke, NC 28372	Rural Health Clinic
Harris Family Practice	700-A Progress Place Laurinburg, NC 28352	Rural Health Clinic
Marlboro OB/Gyn	1007 Cheraw Hwy. PO Box 973 Bennettsville, SC 29512	Single Specialty Practice
Scotland Surgical & GI	500 Lauchwood Drive Laurinburg, NC 28352	Single Specialty Practice
Laurinburg Urology	521 Lauchwood Drive Laurinburg, NC 28352	Single Specialty Practice
Marlboro Surgical Associates	1007 Cheraw Hwy. PO Box 973 Bennettsville, SC 29512	Single Specialty Practice
Women's Health Center of the Carolinas	105 McAlpine Lane Laurinburg, NC 28352	Single Specialty Practice
Wolonick Family Practice, P.A.	106 McAlpine Lane Laurinburg, NC 28352	Rural Health Clinic
Carolinas Vascular	1600 Medical Drive Laurinburg, NC 28352	Single Specialty Practice
Women's Health Center of the Carolinas at Pembroke	17 Livermore Drive Pembroke NC 28372	Single Specialty Practice
Laurinburg ENT	1705-Berwick Drive Laurinburg, NC 28352	Single Specialty Practice
Scotland Nephrology	601 Lauchwood Drive Laurinburg, NC 28352	Single Specialty Practice
Scotland Pulmonology and Sleep Medicine	601 Lauchwood Drive Laurinburg, NC 28352	Single Specialty Practice

Ownership Disclosure (Please fill in any blanks and make changes where necessary).

1.	What is the name of the le	gal entity with owner	rship responsibi	lity and liability?	
	Owner:	Scotland Memorial Hospital Inc			
	Street/Box:	500 Lauchwood Dr	rive		
	City:	Laurinburg	State: NC	Zip: 28352	
	Telephone:	(910)291-7000	Fax: (910)2	291-7029	
	CEO:	Gregory C. Wood, President & CEO			

Is your facility part of a Health System? [i.e., are there other hospitals, offsite emergency departments, ambulatory surgical facilities, nursing homes, home health agencies, etc. owned by your hospital, a parent company or a related entity?] X Yes No

	of CEO:	X_Not For Profit	
	y is: X Corporation Proprietorship	LLP LLC	Partnership Government Unit
	bove entity (partnership, corporation)?Yes _X_No	on, etc.) LEASE the building	from which services
If " YES ", name	of building owner:		
		ract? X Yes No	
Is the business of	e of building owner: operated under a management contr and address of the management con <u>Atrium Health</u> 1000 Blythe Blvd		

4. Director of Planning: David Pope

2.

3.

Facility Data

A. Reporting Period. All responses should pertain to the period October 1, 2019 to September 30, 2020.

B. General Information. (Please fill in any blanks and make changes where necessary.)

For B and C, submit one record for the licensed hospital. **<u>DO NOT</u> SUBMIT SEPARATE RECORDS FOR EACH CAMPUS.**

1. Admissions to Licensed Acute Care Beds: include only admissions to beds in category D-1 (a – q) on page 6; exclude responses in categories D-2 – D-8 on page 6; exclude normal newborn bassinets; exclude swing bed admissions.	5855	
2. Discharges from Licensed Acute Care Beds: include only discharges from beds in category D-1 $(a - q)$ on page 6; exclude responses in categories D-2 - D-8 on page 6; exclude normal newborn bassinets; exclude swing bed admissions.	5854	
 3. Average Daily Census: include only admissions to beds in category D-1 (a – q) on page 6; exclude responses in categories D-2-D-8 on page 6; exclude normal newborn bassinets; and exclude swing bed admissions. 	56.6	
4. Was there a permanent change in the total number of licensed beds during the reporting period?	Yes	No X
If 'Yes', what was the number of licensed beds at the end of the reporting period?		
If 'Yes', please state reason(s) (such as additions, alterations, or conversions) which may have affected the change in bed complement:		
5. Observations: Number of patients in observation status and not admitted as inpatients, excluding Emergency Department patients.	2723	
6. Number of unlicensed Observation Beds	0	

C. Designation and Accreditation

1.	Are you a designated trauma center?	Yes	<u>X</u> No	Designated Level #
2.	Are you a critical access hospital (CAH)?	Yes	<u> </u>	
3.	Are you a long term care hospital (LTCH)?	Yes	/	
4.	Is this facility TJC accredited?	<u> </u>	No	Expiration Date: 01/06/21
5.	Is this facility DNV accredited?	Yes	<u>X</u> No	Expiration Date:
6.	Is this facility AOA accredited?	Yes	<u>X</u> _{No}	Expiration Date:
7.	Are you a Medicare deemed provider?	<u> </u>	No	

D. Beds by Service (Inpatient – Do Not Include Observation Beds or Days of Care) Please provide a Beds by Service (p. 6) for <u>each</u> hospital campus (see G.S. 131E-176(2c))

Please indicate below the number of beds usually assigned (set up and staffed for use) to each of the following services and the number of census inpatient days of care rendered in each unit. If your facility has a Nursing Facility unit and/or Adult Care Bed unit, please complete the supplemental packet for Skilled Nursing Facility beds.

Licensed Acute Care Beds	Licensed Beds as of	Operational Beds as of	Inpatient Days
Campus – if multiple sites:	9/30/2020	9/30/2020	of Care
Intensive Care Units	Self-self-unit	A REAL PROPERTY OF	
1. General Acute Care Beds/Days	MARKET		I HERE BEARING
a. Burn (for DRG's 927, 928, 929, 933, 934, and 935 only)			
b. Cardiac			
c. Cardiovascular Surgery			
d. Medical/Surgical	8	8	1942
e. Neonatal Beds Level IV* (Not Normal Newborn)			
f. Pediatric			
g. Respiratory Pulmonary			
h. Other (List)			
Other Units		4511 A. 18	1 - Town State Street
i. Gynecology			
j. Medical/Surgical (Exclude Skilled Nursing swing-beds)	71	71	16,126
k. Neonatal Level III* (Not Normal Newborn)	2	2	229
I. Neonatal Level II* (Not Normal Newborn)	3	3	923
m. Obstetric (including LDRP)	13	13	1480
n. Oncology			
o. Orthopedics			
p. Pediatric			
q. Other, List:			
Total General Acute Care Beds/Days (a through q)	97	97	20,700
2. Comprehensive In-Patient Rehabilitation	7	7	1,081
3. Inpatient Hospice	0		
4. Substance Abuse / Chemical Dependency Treatment	0		
5. Psychiatry	0		
6. Nursing Facility	0		
7. Adult Care Home	0		
8. Other	0		
9. Totals (1 through 8)	104	104	21781

*Neonatal service levels are defined in 10A NCAC 14C .1401.

If this hospital is designated as a swing-bed hospital by Centers for Medicare & Medicaid Services (CMS):

	0. Number of Swing Beds	
1	1. Number of Skilled Nursing days in Swing Beds	

E. Reimbursement Source. (For "Inpatient Days," show Acute Inpatient Days only, excluding normal newborns.)

Campus – if multiple sites:

	Inpatient Days	Emergency Visits	Outpatient Visits	Inpatient Surgical Cases	Ambulatory Surgical Cases
	of Care	(total should	(excluding	(total should be same	(total should be same as
D •	(total should be the	be the same	Emergency Visits	as 9.e. Total Surgical	9.e. Total Surgical
Primary	same as D.1.a – q total	as F.3.b. on	and Surgical	Cases-Inpatient	Cases-Ambulatory
Payer Source	on p. 6)	p. 8)	Cases)	Cases on p. 12)	Cases on p. 12)
Self Pay	459	6557	4917	59	77
Charity Care	621	2487	1930	22	29
Medicare*	12305	11786	45878	651	1295
Medicaid*	4314	14999	21942	413	554
Insurance*	2601	9322	23339	326	987
Other (Specify)	400	1581	1730	51	102
TOTAL	20700	46,732	99736	1522	3044

* Including any managed care plans.

F. Services and Facilities

4 . 4 . 4 ~1

1. Obstetrics	Number of Infants
a. Live births (Vaginal Deliveries)	523
b. Live births (Cesarean Section)	291
c. Stillbirths	15

	Number of Rooms
d. Delivery Rooms - Delivery Only (not Cesarean Section)	0
e. Delivery Rooms - Labor and Delivery, Recovery	4
f. Delivery Rooms - LDRP (include in Item "D.1.m" on Page 6)	0

g. Number of Normal Newborn Bassinets (Level I Neonatal Services) _____9 Do not include in section "D. Beds by Service" on Page 6

2. Abortion Services

0 Number of procedures per Year (Feel free to footnote the type of abortion procedures reported)

3.	Emergency Depa	rtment Services			
	a. Total Number o	f ED Exam Rooms: 🤰	34		
	Of this total, ho	w many are:			
	a.1. # Traun	na Rooms2			
		rack Rooms 5			
	a.3. # Urger	t Care Rooms O			
	4 IV	c Holding			
	b. Total Number of	ED visits for reporting	period: 46,7.	32	
	c. Total Number of	admits from the ED for	r reporting period:	4,571	
	d. Total Number of	Urgent Care visits for	reporting period:	Ð	
	e. Does your ED pr	ovide services 24 hours	s a day 7 days per v	week? Y	es <u>No</u>
	If no, specify days/h	ours of operation:			
4	If no, specify days/h	duty in your ED 24 hou ours physician is on du	ity:		esNo
4.	Medical Air 1 ran	sport: Owned or leas	sed air ambulance s	service:	
	a. Does the facility	operate an air ambuland	ce service?	YesN	o
	b. lf "Yes", complet	te the following chart.			
	Type of Aircraft	Number of Aircraft	Number Owned	Number Leased	Number of Transports
	Rotary Fixed Wing				
	Tixed wing				
5.	Pathology and Me	edical Lab (Check wl	hether or not servic	e is provided)	
	a. Blood Bank/Tran	sfusion Services	<u> </u>	esNo	
	b. Histopathology L	aboratory	<u> </u>	esNo	
	c. HIV Laboratory	Testing	<u> </u>	es <u>No</u>	

____Yes

___Yes ___No

e. Pap Smear Screening

d. Organ Bank

Number during reporting period HIV Serology <u>334</u>

HIV Culture NA

6. Transplantation Services - Number of transplants

Туре	Number	Туре	Number	Туре	Number
a. Bone Marrow-Allogeneic	0	f. Kidney/Liver	0	k. Lung	0
b. Bone Marrow-Autologous	D	g. Liver	0	1. Pancreas	0
c. Cornea	0	h. Heart/Liver	0	m. Pancreas/Kidney	0
d. Heart	0	i. Heart/Kidney	0	n. Pancreas/Liver	0
e. Heart/Lung	0	j. Kidney	0	o. Other	0

Do you perform living donor transplants? ____ Yes 🖌 No

7. Telehealth/Telemedicine*

Check the appropriate box for each service this facility provides or receives via telehealth/telemedicine. A service may apply to more than one category.

Check all that apply				
Provide service to other facilities via telemedicine	<u>Receive</u> service <u>from</u> other facilities via telemedicine			
	\mathbf{v}			
	Г Г			
	Ø			
	Provide service to other facilities via telemedicine			

* Telehealth/telemedicine is defined by the U.S. Health Resources & Services administration as "the use of electronic information and telecommunication technologies to support and promote long-distance clinical health care, patient and professional health-related education, public health, and health administration. Technologies include video conferencing, the internet, store-and-forward imaging, streaming media, and terrestrial and wireless communications."

8. Specialized Cardiac Services (for questions, call Healthcare Planning at 919-855-3865)

a. Open Heart Surgery

OF	oen Heart Surgery	Number of Machines/Procedures
1.	Number of Heart-Lung Bypass Machines	0
2.	Total Annual Number of Open Heart Surgery Procedures Utilizing Heart-Lung Bypass Machine	0
3.	Total Annual Number of Open Heart Surgery Procedures done without utilizing a Heart-Lung Bypass Machine	0
4.	Total Open Heart Surgery Procedures (2. + 3.)	0

8. Specialized Cardiac Services *continued* (for questions, call Healthcare Planning at 919-855-3865)

b. Cardiac Catheterization and Electrophysiology

Cardiac Catheterization, as defined in NCGS 131E- 176(2g)	Diagnostic Cardiac Catheterization**	Interventional Cardiac Catheterization***
1. Number of Units of Fixed Equipment	lunit shared for a	Liagnostic + interventio
2. Number of Procedures* Performed in Fixed Units on Patients Age 14 and younger	O Pediatrics	O Rediatrics
3. Number of Procedures* Performed in Fixed Units on Patients Age 15 and older	29.1	92
4. Number of Procedures* Performed in Mobile Units	0	0
Dedicated Electrophysiology (EP) Equipment	0	
5. Number of Units of Fixed Equipment	0	
6. Number of Procedures on Dedicated EP Equipment	0	

*A procedure is defined as one visit or trip by a patient to a catheterization laboratory for a single or multiple catheterizations. Count each visit only once, regardless of the number of diagnostic, interventional, and/or EP catheterizations performed during that visit. For example, if a patient has both a diagnostic and an interventional procedure in one visit, count it as one interventional procedure.

** "a cardiac catheterization procedure performed for the purpose of detecting and identifying defects or diseases in the coronary arteries or veins of the heart, or abnormalities in the heart structure, but not the pulmonary artery." 10A NCAC 14C .1601(9)

*** "a cardiac catheterization procedure performed for the purpose of treating or resolving anatomical or physiological conditions which have been determined to exist in the heart or coronary arteries or veins of the heart, but not the pulmonary artery." 10A NCAC 14C .1601(16)

Number of fixed or mobile units of <u>grandfathered</u> cardiac catheterization equipment owned by hospital (i.e., equipment obtained before a CON was required):

For questions, please contact Healthcare Planning and Certificate of Need at 919-855-3873.

CON Project ID numbers for all <u>non-grandfathered</u> fixed or mobile units of cardiac catheterization equipment owned by hospital:

Name of Mobile Vendor, if not owned by hospital:

Number of 8-hour days per week the mobile unit is onsite: N/A 8-hour days per week.

(Examples: Monday through Friday for 8 hours per day is 5 8-hour days per week. Monday, Wednesday, & Friday for 4 hours per day is 1.5 8-hour days per week)

NIA

9. Surgical Operating Rooms, Procedure Rooms, Gastrointestinal Endoscopy Rooms, Surgical and Non-**Surgical Cases and Procedures**

NOTE: If this License includes more than one campus, please copy pages 11-13 (through Section 9-g) for each site. Submit the Cumulative Totals and submit a duplicate of pages 11-13 for each campus.

Campus – *if multiple sites*:

a) Surgical Operating Rooms

A Surgical Operating Room is defined as a room "used for the performance of surgical procedures requiring one or more incisions and that is required to comply with all applicable licensure codes and standards for an operating room" (G.S. §131E-146(1c)). These surgical operating rooms include rooms located in both Obstetrics and surgical suites.

Type of Room	Number of Rooms
Dedicated Open Heart Surgery	0
Dedicated C-Section	1
Other Dedicated Inpatient Surgery (Do not include dedicated Open Heart or C-Section rooms)	0
Dedicated Ambulatory Surgery	0
Shared - Inpatient / Ambulatory Surgery	5
Total of Surgical Operating Rooms	6

Of the Total of Surgi	cal Operating Rooms, above, how many are equipped with advanced	
medical imaging device	es (excluding mobile C-arms) or radiation equipment for the performance	
of endovascular, cardi	ovascular, neuro-interventional procedures, and/or intraoperative cancer	0
treatments? Your facil	ity may or may not refer to such rooms as "hybrid ORs."	

b) Gastrointestinal Endoscopy Rooms, Procedures, and Cases

Report the number of Gastrointestinal Endoscopy rooms and the Endoscopy cases and procedures performed during the reporting period, in GI Endoscopy Rooms and in any other location.

Total Number of Licensed Gastrointestinal Endoscopy Rooms: 2

GI Endoscopies*	PROCEDURES		C	TOTAL CASES	
GI Endoscopies	Inpatient	Outpatient	Inpatient	Outpatient	TOTAL CASES
Performed in Licensed GI Endoscopy Rooms	75	1641	69	1472	1541
NOT Performed in Licensed GI Endoscopy Rooms	91	40	84	37	121
TOTAL CASES –must match total reported on Page 27 (Patient Origin – GI Endoscopy Cases) →					1662

*As defined in 10A NCAC 14C .3901 " 'Gastrointestinal (GI) endoscopy procedure' means a single procedure, identified by CPT code or [ICD-10-PCS] procedure code, performed on a patient during a single visit to the facility for diagnostic or therapeutic purposes."

Procedure Rooms (Excluding Operating Rooms and Gastrointestinal Endoscopy Rooms) **c**)

Report rooms, which are not licensed as operating rooms or GI endoscopy rooms, but that are used for performance of surgical procedures other than Gastrointestinal Endoscopy procedures.

Total Number of Procedure Rooms: 1 Cy. 510 Room

Campus – if multiple sites:

d) Non-Surgical Cases by Category

Enter the number of non-surgical cases by category in the table below. Count each patient undergoing a procedure or procedures as one case regardless of the number of non-surgical procedures performed. Categorize each case into one non-surgical category – the total number of non-surgical cases is an unduplicated count of non-surgical cases. Count all non-surgical cases, including cases receiving services in operating rooms or in any other location.

Non-Surgical Category	Inpatient Cases	Ambulatory Cases
Endoscopies OTHER THAN GI Endoscopies		
Performed in Licensed GI Endoscopy Rooms	0	0
NOT Performed in Licensed GI Endoscopy Rooms	30	0
Other Non-Surgical Cases		
Pain Management	0	0
Cystoscopy	22	40
YAG Laser	0	0
Other (specify)	0	0

e) Surgical Cases by Specialty Area

Enter the number of surgical cases performed in licensed operating rooms only, by surgical specialty area. Count each patient undergoing surgery as one case regardless of the number of surgical procedures performed while the patient was having surgery. Categorize each case into one specialty area – the total number of surgical cases is an unduplicated count of surgical cases. Count all surgical cases performed only in licensed operating rooms. The total number of surgical cases should match the total number of patients listed in the Patient Origin Tables on pages 28 and 29.

Surgical Specialty Area	Inpatient Cases	Ambulatory Cases
Cardiothoracic (excluding Open Heart Surgery)	0	
Open Heart Surgery (from 8.(a) 4. on page 9)	0	
General Surgery	596	
Neurosurgery	0	
Obstetrics and GYN (excluding C-Sections)	59	
Ophthalmology	0	
Oral Surgery/Dental	0	
Orthopedics	424	
Otolaryngology	3	
Plastic Surgery	0	
Podiatry	44	
Urology	18	
Vascular	87	
Other Surgeries (specify)	0	
Number of C-Sections Performed in Dedicated C-Section ORs	291	
Number of C-Sections Performed in Other ORs	0	· 音樂 日日常又是中午一部中午
Total Surgical Cases Performed Only in Licensed ORs	1522	

f) Number of surgical procedures performed in unlicensed Procedure Rooms: ______

Campus – if multiple sites:

For questions regarding this page, please contact Healthcare Planning at 919-855-3865.

g. Average Operating Room Availability and Average Case Times

Based on **your facility's** experience, please complete the table below by showing the averages for all licensed operating rooms in your facility. Healthcare Planning uses this data in the operating room need methodology. **Average case times should be calculated, not estimated.** When reporting case times, be sure to include set-up and clean-up times.

	Average Number of	Average	Average
Average Hours per Day	Days per Year	Case Time **	Case Time **
Routinely Scheduled for	Routinely Scheduled	in Minutes for	in Minutes for
Use Per Room*	for Use	Inpatient Cases	Ambulatory Cases
8.2	255	129.01	89.77

* Use only Hours per Day routinely scheduled when determining the answer. Example:

A facility has 3 ORs: 2 are routinely scheduled for use 8 hours per day, and 1 is routinely scheduled for use 9 hours per day.

2 rooms	х	8 hours	=	16 hours
1 room	х	9 hours	=	9 hours
	Tota	l hours per day		25 hours

25 hours divided by 3 ORs = 8.3 Average Hours per day Routinely Scheduled for Use Per Room

** **Case Time = Time from Room Set-up Start to Room Clean-up Finish**. Definition 2.4 from the "Procedural Times Glossary" of the AACD, as approved by ASA, ACS, and AORN. <u>NOTE</u>: This definition includes all of the time for which a given procedure requires an OR. It allows for the different duration of Room Set-up and Room Clean-up Times that occur because of the varying supply and equipment needs for a particular procedure.

For questions regarding this page, please contact Healthcare Planning at 919-855-3865.

h. Definition of Health System for Operating Room Need Determination Methodology

Submit one record for the licensed hospital. DO NOT SUBMIT SEPARATE RECORDS FOR EACH CAMPUS.

The Operating Room need determination methodology uses the following definition of "health system" that differs from the definition on page 4 of the License Renewal Application. (Note that for most facilities, the health system entered here will be the same health system entered on page 4, but it may not be. Please read this definition carefully.)

A "health system" includes all licensed health service facilities located in the same county that are owned or leased by:

- 1. the same legal entity (i.e., the same individual, trust or estate, partnership, corporation, hospital authority, or the State or political subdivision, agency or instrumentality of the State); or
- 2. the same parent corporation or holding company; or
- 3. a subsidiary of the same parent corporation or holding company; or
- 4. a joint venture in which the same parent, holding company, or a subsidiary of the same parent or holding company is a participant and has the authority to propose changes in the location or number of ORs in the health service facility.

A health system consists of one or more health service facilities.

Based on the above definition, is this facility in a	a health system?	<u> </u>	les No	
If so, name of health system: Scotland	Health	Care	System	

i. 20 Most Common Outpatient Surgical Cases - Enter the number of surgical cases performed only in licensed operating rooms and / or licensed endoscopy room by the top 20 most common outpatient surgical cases in the table below by CPT code. Count each patient undergoing surgery as one case regardless of the number of surgical procedures performed while the patient was having surgery. Submit one record for the licensed hospital. <u>DO NOT</u> SUBMIT SEPARATE RECORDS FOR EACH CAMPUS.

CPT Code	Description	Cases			
29827	Arthroscopy, shoulder, surgical; with rotator cuff repair	73			
29880	80 Arthroscopy, knee, surgical; with meniscectomy (medial and lateral, including any meniscal shaving) including debridement/shaving of articular cartilage (chondroplasty), same or separate compartment(s), when performed				
29881	Arthroscopy, knee, surgical; with meniscectomy (medial or lateral, including any meniscal shaving) including debridement/shaving of articular cartilage (chondroplasty), same or separate compartment(s), when performed				
42820	Tonsillectomy and adenoidectomy; younger than age 12	58			
42830	Adenoidectomy, primary; younger than age 12	34			
43235	Upper gastrointestinal endoscopy including esophagus, stomach, and either the duodenum and/or jejunum as appropriate; diagnostic, with or without collection of specimen(s) by brushing or washing (separate procedure)	21			
43239	Upper gastrointestinal endoscopy including esophagus, stomach, and either the duodenum and/or jejunum as appropriate; with biopsy, single or multiple	425			
43248	Upper gastrointestinal endoscopy including esophagus, stomach, and either the duodenum and/or jejunum as appropriate; with insertion of guide wire followed by dilation of esophagus over guide wire	0			
43249	Upper gastrointestinal endoscopy including esophagus, stomach, and either the duodenum and/or jejunum as appropriate; with balloon dilation of esophagus (less than 30 mm diameter)	7			
45378	Colonoscopy, flexible, proximal to splenic flexure; diagnostic, with or without collection of specimen(s) by brushing or washing, with or without colon decompression (separate procedure)	289			
45380	Colonoscopy, flexible, proximal to splenic flexure; with biopsy, single or multiple	77			
45384	Colonoscopy, flexible, proximal to splenic flexure; with removal of tumor(s), polyp(s), or other lesion(s) by hot biopsy forceps or bipolar cautery	379			
45385	Colonoscopy, flexible, proximal to splenic flexure; with removal of tumor(s), polyp(s), or other lesion(s) by snare technique	112			
62311	Injection(s), of diagnostic or therapeutic substance(s) (including anesthetic, antispasmodic, opioid, steroid, other solution), not including neurolytic substances, including needle or catheter placement, includes contrast for localization when performed, epidural or subarachnoid; lumbar or sacral (caudal)	٥			
64483	Injection(s), anesthetic agent and/or steroid, transforaminal epidural, with imaging guidance (fluoroscopy or computed tomography); lumbar or sacral, single level	D			
64721	Neuroplasty and/or transposition; median nerve at carpal tunnel	68			
66821	Discission of secondary membranous cataract (opacified posterior lens capsule and/or anterior hyaloid); laser surgery (e.g., YAG laser) (one or more stages)	0			
66982	Extracapsular cataract removal with insertion of intraocular lens prosthesis (one stage procedure), manual or mechanical technique (e.g., irrigation and aspiration or phacoemulsification), complex, requiring devices or techniques not generally used in routine cataract surgery (e.g., iris expansion device, suture support for intraocular lens, or primary posterior capsulorrhexis) or performed on patients in the amblyogenic developmental stage	14			
66984	Extracapsular cataract removal with insertion of intraocular lens prosthesis (stage one procedure), manual or mechanical technique (e.g., irrigation and aspiration or phacoemulsification)	425			
69436	Tympanostomy (requiring insertion of ventilating tube), general anesthesia	4			

10. Imaging Procedures

a. 20 Most Common Outpatient Imaging Procedures

Enter the number of the top 20 common imaging procedures performed in the ambulatory setting or outpatient department in the table below by CPT code. Submit one record for the licensed hospital. **DO NOT SUBMIT SEPARATE RECORDS FOR EACH CAMPUS.**

CPT Code	Description	Procedures		
70450	Computed tomography, head or brain; without contrast material	6287		
70486	Computed tomography, facial bone; without contrast material			
70551	Magnetic resonance (e.g., proton) imaging, brain (including brain stem); without contrast material	678		
70553	Magnetic resonance (e.g., proton) imaging, brain (including brain stem); without contrast material followed by contrast material(s) and further sequences	409		
71020	Radiologic examination, chest; two views, frontal and lateral	2076		
71250	Computed tomography, thorax; without contrast material(s)	758		
71260	Computed tomography, thorax; with contrast material(s)	1537		
71275	Computed tomographic angiography, chest (noncoronary), with contrast material(s), including noncontrast images, if performed, and image postprocessing	1874		
72100				
72110	Radiologic examination, spine, lumbosacral; minimum of four views	1188 175		
72125	Computed tomography, cervical spine; without contrast material			
72141	Magnetic resonance (e.g., proton) imaging, spine cervical without contrast material	2134 240		
72148	Magnetic resonance (e.g., proton) imaging, spine lumbar without contrast material	518		
73221	Magnetic resonance (e.g., proton) imaging, upper joint (e.g. shoulder, elbow, wrist) extremity without contrast material	128		
73630	Radiologic examination, foot; complete, minimum of three views	1412		
73721	Magnetic resonance (e.g., proton) imaging, lower joint (e.g. knee, ankle, mid-hind foot, hip) extremity without contrast material	178		
74000	Radiologic examination, abdomen; single anteroposterior view	1067		
74176	Computed tomography, abdomen and pelvis; without contrast material	2260		
74177	Computed tomography, abdomen and pelvis; with contrast material(s)	5781		
74178	Computed tomography, abdomen and pelvis; with contrast material(s) followed by contrast material	133		

Instructions for Hospitals with multiple campuses: For MRI Services, (Sections 10b-10e, pp 17-18), do not provide cumulative/combined data for all campuses. Provide data for individual campuses only.

b. MRI Procedures

Indicate the number of procedures performed on MRI scanners (units) operated during the 12-month reporting period at your facility. For hospitals that use equipment at multiple sites/campuses, please copy the MRI pages and provide separate data for each site/campus. **Campus** – *if multiple sites*:

	Inpatient Procedures*		Outpatient Procedures*				
Procedures	With Contrast or Sedation	Without Contrast or Sedation	TOTAL Inpatient	With Contrast or Sedation	Without Contrast or Sedation	TOTAL Outpatient	TOTAL Procedures
Fixed	63	3.32	395	673	1816	2489	2884
Mobile (performed only at this site)	0	0	0	0	0	0	Э
TOTAL**	63	332	395	673	1816	2489	2884

* An **MRI procedure** is defined as a single discrete MRI study of one patient (single CPT-coded procedure). An MRI study means one or more scans relative to a single diagnosis or symptom.

** Totals must be greater than or equal to the totals in the MRI Patient Origin Table on page 30 of this application.

Note: Healthcare Planning and Certificate of Need may request CPT codes for MRI procedures if further clarification is needed.

c. Fixed MRI Scanners

Indicate the number of MRI scanners (units) operated during the 12-month reporting period at your facility. For hospitals that operate medical equipment at multiple sites/campuses, please copy the MRI pages and provide separate data for each site/campus. **Campus** – *if multiple sites*:

Fixed Scanners	Number of Units
Number of fixed MRI scanners-closed, including open-bore scanners (<i>do not include any</i> Policy AC-3 scanners)	l
Number of fixed MRI scanners-open (do not include any Policy AC-3 scanners)	0
Number of Policy AC-3 MRI scanners used for general clinical purposes	0
Total Fixed MRI Scanners	1

Number of grandfathered fixed MRI scanners on this campus:

For questions, please contact Healthcare Planning and Certificate of Need at 919-855-3873.

CON Project ID numbers for all other fixed MRI scanners on this campus:

#N-7805-07 FID #061346

During	e MRI Services Campus – <i>if multiple sites</i> : the reporting period. Did the facility own one or more mobile MRI scanners?	Yes	No
	If Yes, how many? Of these, how many are CON Project ID numbers for non-grandfathered mobile a		facility:
	Did the facility contract for mobile MRI services?	Yes	No

e. Other MRI

Patients served on units listed in the next table should not be included in the MRI Patient Origin Table on page 30 of this application. For hospitals that operate medical equipment at multiple sites/campuses, please copy the MRI pages and provide separate data for each site/campus.

Campus – if multiple sites:

Other Scanners		Inpatient Procedures*			Outpat			
	Units	With Contrast or Sedation	Without Contrast or Sedation	TOTAL Inpatient	With Contrast or Sedation	Without Contrast or Sedation	TOTAL Outpatient	TOTAL Procedure:
Other Human Research MRI scanners								
Intraoperative MRI (iMRI)								

* An **MRI procedure** is defined as a single discrete MRI study of one patient (single CPT coded procedure). An MRI study means one or more scans relative to a single diagnosis or symptom.

f. Computed Tomography (CT). Campus – if multiple sites:

How many fixed CT scanners does the hospital have?	3	
Does the hospital contract for mobile CT scanner services?	Yes	No
If yes, identify the mobile CT vendor		

Complete the following table for fixed and mobile CT scanners.

	Type of CT Scan	FIXED CT Scanner # of Scans	MOBILE CT Scanner # of Scans
1	Head without contrast	7103	0
2	Head with contrast	86	0
3	Head without and with contrast	40	0
4	Body without contrast	4410	0
5	Body with contrast	4539	0
6	Body without contrast and with contrast	97	0
7	Biopsy in addition to body scan with or without contrast	180	0
8	Abscess drainage in addition to body scan with or without contrast	4	0
	Total	14549	0

g. Positron Emission Tomography (PET). Campus – *if multiple sites*:

	Number	Number of Procedures*				
	of Units	Inpatient	Outpatient	Total		
Dedicated Fixed PET Scanner	0					
Mobile PET Scanner	1	0	168	168		
PET pursuant to Policy AC-3	0					
Other PET Scanners used for Human Research only	D					

* PET procedure means a single discrete study of one patient involving one or more PET scans. PET scan means an imagescanning sequence derived from a single administration of a PET radiopharmaceutical, equated with a single injection of the tracer. One or more PET scans comprise a PET procedure. The number of PET procedures in this table should match the number of patients reported on the PET Patient Origin Table on page 31.

For questions, please contact Healthcare Planning and Certificate of Need at 919-855-3873.

CON Project ID numbers for all non-grandfathered fixed PET scanners on this campus:

Does the hospital own a mobile PET scanner that performed procedures on this campus? Yes _____ No

If Yes, enter the CON Project ID number(s) for the mobile scanner(s):

If No, name of Mobile PET Provider, if any: Alliance Imaging

h. Other Imaging Equipment. Campus – if multiple sites:

	Number of	Number of Procedures				
	Units	Inpatient	Outpatient	Total		
Ultrasound equipment	5	1781	9297	11078		
Mammography equipment	3	0	7471	7471		
Bone Density Equipment	1	135	424	559		
Fixed X-ray Equipment (excluding fluoroscopic)	6	8119	32.475	40594		
Fixed Fluoroscopic X-ray Equipment	2	87	431	518		
Special Procedures/ Angiography Equipment (neuro & vascular, but not including cardiac cath.)	0	0	0	0		
Coincidence Camera	D	D	0	0		
Mobile Coincidence Camera. Vendor:	0	0	Ð	Ð		
SPECT	1	118	254	872		
Mobile SPECT. Vendor:	0	D	0	D		
Gamma Camera		18	336	354		
Mobile Gamma Camera. Vendor:	0	D	0	0		
Proton Therapy equipment	0	0	0	0		

i. Lithotripsy. Campus – if multiple sites:

	Number	N	umber of Procedu	Lithotripsy Vendor/Owner	
	of Units	Inpatient	Outpatient	Total	Carolina Lithotripsy
Fixed	-	~		_	A la a l'il biogu
Mobile	2	0	91	91	Carolinas Lithotripsy

11. Linear Accelerator Treatment Data (including Cyberknife® & Similar Equipment)

Campus – if multiple sites:

CPT Code	Description	# of Procedures
	Simple Treatment Delivery	
77401	Radiation treatment delivery	0
77402	Radiation treatment delivery (<=5 MeV)	0
77403	Radiation treatment delivery (6-10 MeV)	0
77404	Radiation treatment delivery (11-19 MeV)	0
77406	Radiation treatment delivery (>=20 MeV)	8
	Intermediate Treatment Delivery	
77407	Radiation treatment delivery (<=5 MeV)	0
77408	Radiation treatment delivery (6-10 MeV)	0
77409	Radiation treatment delivery (11-19 MeV)	Q
77411	Radiation treatment delivery (>=20 MeV)	0
	Complex Treatment Delivery	
77412	Radiation treatment delivery (<=5 MeV)	346
77413	Radiation treatment delivery (6-10 MeV)	0
77414	Radiation treatment delivery (11-19 MeV)	0
77416	Radiation treatment delivery (>= 20 MeV)	0
	Other Treatment Delivery Not Included Above	
77418	Intensity modulated radiation treatment (IMRT) delivery	
	and/or CPT codes 77385 and/or 77386 and/or G6015	0
77372	Radiation treatment delivery, stereotactic radiosurgery (SRS), complete course	
	of treatment of cranial lesion(s) consisting of 1 session; linear accelerator	D
77373	Stereotactic body radiation therapy, treatment delivery, per fraction to 1 or	37
	more lesions, including image guidance, entire course not to exceed 5 fractions	31
G0339	(Image-guided) robotic linear accelerator-based stereotactic radiosurgery in	
	one session or first fraction	0
G0340	(Image-guided) robotic linear accelerator-based stereotactic radiosurgery,	0
	fractionated treatment, 2nd-5th fraction	
	Intraoperative radiation therapy (conducted by bringing the anesthetized	0
	patient down to the LINAC)	
	Pediatric Patient under anesthesia	0
	Limb salvage irradiation	0
	Hemibody irradiation	0
	Total body irradiation	0
maging Pro	cedures Not Included Above	0
77417	Additional field check radiographs	53
	Total Procedures – Linear Accelerators	3551
	Gamma Knife® Procedures	
7371	Radiation treatment delivery, stereotactic radiosurgery (SRS), complete course	
	of treatment of cranial lesion(s) consisting of one session; multisource Cobalt	0
	60 based (Gamma Knife®)	0
	Total Procedures – Gamma Knife®	0

11. Linear Accelerator Treatment Data continued

Campus – if multiple sites: _____

a. Number of <u>patients</u> who received a course of radiation oncology treatments on linear accelerators (not the Gamma Knife®). Patients shall be counted once if they receive one course of treatment and more if they receive additional courses of treatment. For example, one patient who receives one course of treatment counts as one, and one patient who receives three courses of treatment counts as three

Number of Patients <u>192</u> (This number should match the number of patients reported in the Linear Accelerator Patient Origin Table on page 32.)

b.	TOTAL number of Linear Accelerators:	1
	Of the TOTAL above,	
	Number of Linear Accelerators configured for stereotactic radiosurgery:	0
	Number of CyberKnife® Systems:	0
	Number of other specialized linear accelerators:	<u>D</u>
c.	Number of Gamma Knife® units	0
d.	Number of treatment simulators	1
	("machine that produces high quality diagnostic radiograp megavoltage radiation therapy equipment to the patient."(bhs and precisely reproduces the geometric relationships of (GS 131E-176(24b)))

e. Number of grandfathered Linear Accelerators

For questions, please contact Healthcare Planning and Certificate of Need at 919-855-3873.

f. CON Project ID numbers for all <u>non-grandfathered Linear Accelerators</u>: \mathcal{N}/\mathcal{A}

12. Additional Services: Submit one record for the licensed hospital. <u>DO NOT</u> SUBMIT SEPARATE RECORDS FOR EACH CAMPUS.

a. Check each Service provided: (for dialysis stations, show number of stations)

1.	Cardiac Rehab Program (Outpatient)		5.	Rehabilitation Outpatient Unit	Ø
2.	Chemotherapy	Ľ	6.	Podiatric Services	
3.	Clinical Psychology Services		7.	Genetic Counseling Service	
4.	Dental Services		8.	Inpatient Dialysis Services	
	Ifn	umber 8 is	che	cked, enter number of dialysis stations:	2

b. Hospice Inpatient Unit Data:

Hospital-based hospice units with licensed hospice beds. List each county served and report **all patients by county of residence**. Use each patient's age on the admission day to the Licensed Hospice Inpatient Unit. For age categories count each inpatient client only once.

County of Residence	Age 0-17	Age 18-40	Age 41-59	Age 60-64	Age 65-74	Age 75-84	Age 85+	Total Patients Served	Total Days of Care	Deaths
Out of State										
Total All Ages										

c. Psychiatric and Substance Use Disorder Units

- 1. If the psychiatric unit has a different name from the hospital, please indicate:
- 2. If address is different from the hospital, please indicate:
- 3. Director of the above services.

Indicate the Location of Services in the **Service Categories** charts below. If it is in the hospital, include the room number(s). If it is located at another site, include the building name, program/unit name and address.

Service Categories: All applicants must complete the following table for all mental health services which are to be provided by the facility. If the service is not offered, leave the spaces blank.

Psychiatric Services

Rule 10A NCAC 27G Licensure Rules for Mental Health Facilities	Location of Services		Beds Assigned by Age				
		< 6	6-12	13-17	Total 0-17	18 & up	Total Beds
.1100 Partial hospitalization for individuals who are acutely mentally ill.							
.1200 Psychosocial rehabilitation facilities for individuals with severe and persistent mental illness							
.1300 Residential treatment facilities for children and adolescents who are emotionally disturbed or have a mental illness							
.1400 Day treatment for children and adolescents with emotional or behavioral disturbances							
.1500 Intensive residential treatment facilities for children & adolescents who are emotionally disturbed or who have a mental illness							
.5000 Facility Based Crisis Center							

Rule 10A NCAC 13B Licensure Rules Mental Health	Location of Services	Beds Assigned by Age					
		< 6	6-12	13-17	Total 0-17	18 & up	Total Beds
.5200 Dedicated inpatient unit for individuals who have mental disorders							

Substance Use Disorder Services

Rule 10A NCAC 27G Licensure Rules for Substance Abuse Facilities	Location of Services		ge				
		< 6	6-12	13-17	Total 0- 17	18 & up	Total Beds
.3100 Nonhospital medical detoxification for individuals who are substance abusers							
.3200 Social setting detoxification for substance abusers							
.3300 Outpatient detoxification for substance abusers							
.3400 Residential treatment/ rehabilitation for individuals with substance abuse disorders							
.3500 Outpatient facilities for individuals with substance abuse disorders							
.3600 Outpatient narcotic addiction treatment							
.3700 Day treatment facilities for individuals with substance abuse disorders							

Rule 10A NCAC 13B Licensure Rules for Hospitals	Location of Services	Beds Assigned by Age					
		< 6	6-12	13-17	Total 0-17	18 & up	Total Beds
.5200 Dedicated inpatient hospital unit for individuals who have substance use disorders							

Patient Origin - General Acute Care Inpatient Services

In an effort to document patterns of utilization of General Acute Care Inpatient Services in North Carolina hospitals, please provide the county of residence for each patient admission to your facility. Submit one record for the licensed hospital. **DO NOT SUBMIT SEPARATE RECORDS FOR EACH CAMPUS.**

Must match number of admissions on page 5, Section B-1.

County	No. of Admissions	County	No. of Admissions	County	No. of Admissions
1. Alamance		37. Gates		73. Person	
2. Alexander		38. Graham		74. Pitt	
3. Alleghany		39. Granville		75. Polk	
4. Anson	4	40. Greene		76. Randolph	1
5. Ashe		41. Guilford	1	77. Richmond	111
6. Avery		42. Halifax		78. Robeson	2011
7. Beaufort		43. Harnett	2	79. Rockingham	
8. Bertie		44. Haywood		80. Rowan	
9. Bladen	9	45. Henderson		81. Rutherford	
10. Brunswick	İ	46. Hertford		82. Sampson	
11. Buncombe		47. Hoke	30	83. Scotland	2434
12. Burke		48. Hyde		84. Stanly	3
13. Cabarrus	4	49. Iredell		85. Stokes	
14. Caldwell		50. Jackson		86. Surry	
15. Camden		51. Johnston	1	87. Swain	
16. Carteret	1	52. Jones		88. Transylvania	
17. Caswell	-	53. Lee	3	89. Tyrrell	
18. Catawba		54. Lenoir		90. Union	2
19. Chatham	1	55. Lincoln		91. Vance	
20. Cherokee		56. Macon		92. Wake	3
21. Chowan		57. Madison		93. Warren	
22. Clay		58. Martin		94. Washington	
23. Cleveland		59. McDowell		95. Watauga	
24. Columbus	6	60. Mecklenburg	4	96. Wayne	
25. Craven		61. Mitchell		97. Wilkes	
26. Cumberland	16	62. Montgomery		98. Wilson	
27. Currituck		63. Moore	8	99. Yadkin	
28. Dare		64. Nash		100. Yancey	
29. Davidson		65. New Hanover			
30. Davie	1	66. Northampton		101. Georgia	2
31. Duplin		67. Onslow	2	102. South Carolina	1172
32. Durham		68. Orange		103. Tennessee	1
33. Edgecombe		69. Pamlico		104. Virginia	2
34. Forsyth		70. Pasquotank		105. Other States	16
35. Franklin		71. Pender		106. Other	
36. Gaston		72. Perquimans		Total No. of Patients	5855

Patient Origin – Emergency Department Services

All responses should pertain to October 1, 2019 through September 30, 2020.

In an effort to document patterns of Emergency Department Services in North Carolina hospitals, please provide the county of residence for all patients served in your facility by your Emergency Department.

Submit one record for the licensed hospital. **DO NOT SUBMIT SEPARATE RECORDS FOR EACH CAMPUS.**

The total number of patients from this chart must match the number of Emergency Department visits provided in Section F.(3)(b): Emergency Department Services, Page 8.

County	No. of Patients	County	No. of Patients	County	No. of Patients
1. Alamance	9	37. Gates		73. Person	
2. Alexander	2	38. Graham		74. Pitt	9
3. Alleghany	1	39. Granville		75. Polk	
4. Anson	42	40. Greene	1	76. Randolph	12 871
5. Ashe	1	41. Guilford	29	77. Richmond	871
6. Avery		42. Halifax		78. Robeson	15907
7. Beaufort		43. Harnett	16	79. Rockingham	/
8. Bertie		44. Haywood		80. Rowan	20
9. Bladen	30	45. Henderson	2	81. Rutherford	3
10. Brunswick	19	46. Hertford		82. Sampson	3
11. Buncombe	3	47. Hoke	331	83. Scotland	19561
12. Burke	2	48. Hyde		84. Stanly	3/
13. Cabarrus	45	49. Iredell	3	85. Stokes	
14. Caldwell	1	50. Jackson		86. Surry	
15. Camden	· · · · · · · · · · · · · · · · · · ·	51. Johnston	9	87. Swain	
16. Carteret	15	52. Jones		88. Transylvania	2
17. Caswell		53. Lee	19	89. Tyrrell	
18. Catawba		54. Lenoir		90. Union	15
19. Chatham	1	55. Lincoln	1	91. Vance	
20. Cherokee	1	56. Macon		92. Wake	49
21. Chowan		57. Madison		93. Warren	
22. Clay		58. Martin	1	94. Washington	
23. Cleveland	L	59. McDowell	1	95. Watauga	
24. Columbus	35	60. Mecklenburg	96	96. Wayne	2
25. Craven	5	61. Mitchell	1	97. Wilkes	1
26. Cumberland	273	62. Montgomery	12	98. Wilson	3
27. Currituck		63. Moore	17	99. Yadkin	
28. Dare		64. Nash	3	100. Yancey	
29. Davidson	3	65. New Hanover	9		
30. Davie	1	66. Northampton		101. Georgia	26
31. Duplin	2	67. Onslow	15	102. South Carolina	8797
32. Durham	11	68. Orange		103. Tennessee	8
33. Edgecombe	1	69. Pamlico		104. Virginia	28
34. Forsyth	22	70. Pasquotank		105. Other States	158
35. Franklin	2	71. Pender	8	106. Other	
36. Gaston	29	72. Perquimans	2	Total No. of Patients	46,732

Patient Origin – Gastrointestinal Endoscopy (GI) Cases

In an effort to document patterns of utilization of Gastrointestinal Endoscopy Services in North Carolina hospitals, please provide the county of residence for each GI Endoscopy patient served in your facility. Count each patient once regardless of the number of procedures performed while the patient was receiving GI Endoscopy Services. However, each admission for GI Endoscopy services should be reported separately. Submit one record for the licensed hospital. **DO NOT SUBMIT SEPARATE RECORDS FOR EACH CAMPUS.**

The Total from this chart should match the total GI Endoscopy cases reported on the "Gastrointestinal Endoscopy Rooms, Procedures, and Cases" table on page 11.

County	No. of Patients	County	No. of Patients	County	No. of Patients
1. Alamance		37. Gates		73. Person	
2. Alexander		38. Graham		74. Pitt	
3. Alleghany		39. Granville		75. Polk	
4. Anson		40. Greene		76. Randolph	
5. Ashe		41. Guilford		77. Richmond	39
6. Avery		42. Halifax		78. Robeson	397
7. Beaufort		43. Harnett		79. Rockingham	
8. Bertie		44. Haywood		80. Rowan	
9. Bladen		45. Henderson		81. Rutherford	
10. Brunswick		46. Hertford		82. Sampson	
11. Buncombe		47. Hoke	24	83. Scotland	888
12. Burke		48. Hyde		84. Stanly	
13. Cabarrus		49. Iredell		85. Stokes	
14. Caldwell		50. Jackson		86. Surry	
15. Camden		51. Johnston	3	87. Swain	
16. Carteret		52. Jones		88. Transylvania	
17. Caswell		53. Lee		89. Tyrrell	
18. Catawba		54. Lenoir		90. Union	
19. Chatham		55. Lincoln		91. Vance	
20. Cherokee		56. Macon		92. Wake	
21. Chowan		57. Madison		93. Warren	
22. Clay		58. Martin		94. Washington	
23. Cleveland		59. McDowell		95. Watauga	
24. Columbus		60. Mecklenburg	3	96. Wayne	
25. Craven		61. Mitchell		97. Wilkes	
26. Cumberland	4	62. Montgomery		98. Wilson	
27. Currituck		63. Moore		99. Yadkin	
28. Dare		64. Nash		100. Yancey	
29. Davidson		65. New Hanover			
30. Davie		66. Northampton		101. Georgia	
31. Duplin		67. Onslow		102. South Carolina	304
32. Durham		68. Orange		103. Tennessee	
33. Edgecombe		69. Pamlico		104. Virginia	
34. Forsyth		70. Pasquotank		105. Other States	
35. Franklin		71. Pender		106. Other	
36. Gaston		72. Perquimans		Total No. of Patients	1402

Patient Origin – Inpatient Surgical Cases

In an effort to document patterns of Inpatient utilization of Surgical Services in North Carolina hospitals, please provide the county of residence for each inpatient surgical patient served in your facility. Count each inpatient surgical patient once regardless of the number of surgical procedures performed while the patient was having surgery. However, each admission as an inpatient surgical case should be reported separately. Submit one record for the licensed hospital. **DO NOT SUBMIT SEPARATE RECORDS FOR EACH CAMPUS.**

The Total from this chart should match the Total Inpatient Cases reported on the "Surgical Cases by Specialty Area" table on page 12.

County	No. of Patients	County	No. of Patients	County	No. of Patients
1. Alamance		37. Gates		73. Person	
2. Alexander		38. Graham		74. Pitt	
3. Alleghany		39. Granville		75. Polk	
4. Anson		40. Greene		76. Randolph	
5. Ashe		41. Guilford		77. Richmond	30
6. Avery		42. Halifax		78. Robeson	477
7. Beaufort		43. Harnett	1	79. Rockingham	
8. Bertie		44. Haywood		80. Rowan	
9. Bladen	1	45. Henderson		81. Rutherford	
10. Brunswick	1	46. Hertford		82. Sampson	
11. Buncombe		47. Hoke	8	83. Scotland	646
12. Burke		48. Hyde		84. Stanly	
13. Cabarrus		49. Iredell		85. Stokes	
14. Caldwell		50. Jackson		86. Surry	
15. Camden		51. Johnston		87. Swain	
16. Carteret		52. Jones		88. Transylvania	
17. Caswell		53. Lee	1	89. Tyrrell	
18. Catawba		54. Lenoir		90. Union	
19. Chatham		55. Lincoln		91. Vance	
20. Cherokee		56. Macon		92. Wake	3
21. Chowan		57. Madison		93. Warren	
22. Clay		58. Martin		94. Washington	
23. Cleveland		59. McDowell		95. Watauga	
24. Columbus	3	60. Mecklenburg	1	96. Wayne	
25. Craven		61. Mitchell	1	97. Wilkes	
26. Cumberland	6	62. Montgomery		98. Wilson	
27. Currituck		63. Moore	5	99. Yadkin	
28. Dare		64. Nash		100. Yancey	
29. Davidson		65. New Hanover			
30. Davie		66. Northampton		101. Georgia	2
31. Duplin		67. Onslow		102. South Carolina	328
32. Durham		68. Orange		103. Tennessee	
33. Edgecombe		69. Pamlico		104. Virginia	3
34. Forsyth		70. Pasquotank		105. Other States	3
35. Franklin		71. Pender		106. Other	
36. Gaston		72. Perquimans		Total No. of Patients	1522

Patient Origin – Ambulatory Surgical Cases

In an effort to document patterns of Ambulatory utilization of Surgical Services in North Carolina hospitals, please provide the county of residence for each ambulatory surgery patient served in your facility. Count each ambulatory patient once regardless of the number of procedures performed while the patient was having surgery. However, each admission as an ambulatory surgery case should be reported separately. Submit one record for the licensed hospital. **DO NOT SUBMIT SEPARATE RECORDS FOR EACH CAMPUS.**

The Total from this chart should match the Total Ambulatory Surgical Cases reported on the "Surgical Cases by Specialty Area" table on page 12.

County	No. of Patients	County	No. of Patients	County	No. of Patients
1. Alamance	1	37. Gates		73. Person	
2. Alexander		38. Graham		74. Pitt	
3. Alleghany		39. Granville		75. Polk	
4. Anson	6	40. Greene		76. Randolph	
5. Ashe		41. Guilford	1	77. Richmond	104
6. Avery		42. Halifax		78. Robeson	1011
7. Beaufort		43. Harnett	3	79. Rockingham	
8. Bertie		44. Haywood		80. Rowan	
9. Bladen	14	45. Henderson		81. Rutherford	
10. Brunswick		46. Hertford		82. Sampson	
11. Buncombe		47. Hoke	24	83. Scotland	123
12. Burke		48. Hyde		84. Stanly	2
13. Cabarrus	2	49. Iredell		85. Stokes	
14. Caldwell		50. Jackson		86. Surry	
15. Camden		51. Johnston		87. Swain	
16. Carteret		52. Jones		88. Transylvania	
17. Caswell		53. Lee	2	89. Tyrrell	
18. Catawba		54. Lenoir		90. Union	
19. Chatham	1	55. Lincoln		91. Vance	
20. Cherokee		56. Macon		92. Wake	3
21. Chowan		57. Madison	о 	93. Warren	
22. Clay		58. Martin		94. Washington	
23. Cleveland		59. McDowell		95. Watauga	
24. Columbus	6	60. Mecklenburg	3	96. Wayne	
25. Craven		61. Mitchell		97. Wilkes	
26. Cumberland	20	62. Montgomery	-	98. Wilson	
27. Currituck		63. Moore	8	99. Yadkin	
28. Dare		64. Nash	2	100. Yancey	
29. Davidson		65. New Hanover			
30. Davie	*	66. Northampton		101. Georgia	
31. Duplin		67. Onslow	1	102. South Carolina	583
32. Durham		68. Orange		103. Tennessee	
33. Edgecombe		69. Pamlico		104. Virginia	2
	2	70. Pasquotank		105. Other States	10
35. Franklin		71. Pender		106. Other	
36. Gaston		72. Perquimans		Total No. of Patients	3044

Patient Origin - MRI Services

In an effort to document patterns of utilization of MRI Services in North Carolina, hospitals are asked to provide county of residence for each patient served in your facility. Submit one record for the licensed hospital. **DO NOT SUBMIT SEPARATE RECORDS FOR EACH CAMPUS.**

The total number of patients reported here should be equal to or less than the total number of MRI procedures reported in the "MRI Procedures" table on page 17.

County	No. of Patients	County	No. of Patients	County	No. of Patients
1. Alamance		37. Gates		73. Person	
2. Alexander		38. Graham		74. Pitt	
3. Alleghany		39. Granville		75. Polk	
4. Anson	9	40. Greene		76. Randolph	
5. Ashe		41. Guilford		77. Richmond	100
6. Avery		42. Halifax		78. Robeson	823
7. Beaufort		43. Harnett		79. Rockingham	
8. Bertie		44. Haywood		80. Rowan	
9. Bladen	5	45. Henderson		81. Rutherford	
10. Brunswick		46. Hertford		82. Sampson	
11. Buncombe		47. Hoke	26	83. Scotland	1374
12. Burke		48. Hyde		84. Stanly	
13. Cabarrus	1	49. Iredell		85. Stokes	
14. Caldwell		50. Jackson		86. Surry	
15. Camden		51. Johnston		87. Swain	
16. Carteret		52. Jones		88. Transylvania	
17. Caswell		53. Lee		89. Tyrrell	
18. Catawba		54. Lenoir		90. Union	
19. Chatham		55. Lincoln		91. Vance	
20. Cherokee		56. Macon		92. Wake	
21. Chowan		57. Madison		93. Warren	
22. Clay		58. Martin		94. Washington	
23. Cleveland		59. McDowell		95. Watauga	
24. Columbus	3	60. Mecklenburg	4	96. Wayne	
25. Craven		61. Mitchell		97. Wilkes	
26. Cumberland 9		62. Montgomery	3	98. Wilson	
27. Currituck		63. Moore	18	99. Yadkin	
28. Dare		64. Nash		100. Yancey	
29. Davidson		65. New Hanover			
30. Davie		66. Northampton		101. Georgia	
31. Duplin		67. Onslow		102. South Carolina	485
32. Durham		68. Orange		103. Tennessee	
33. Edgecombe		69. Pamlico		104. Virginia	3
34. Forsyth		70. Pasquotank		105. Other States	15
35. Franklin		71. Pender	1	106. Other	
36. Gaston		72. Perquimans		Total No. of Patients	2884

Patient Origin – PET Scanner

In an effort to document patterns of utilization of PET Scanners in North Carolina, hospitals are asked to provide county of residence for each patient served in your facility. This data should <u>only</u> reflect the number of <u>patients</u>, not number of scans and should not include other radiopharmaceutical or supply charge codes. Submit one record for the licensed hospital. <u>DO</u> **NOT SUBMIT SEPARATE RECORDS FOR EACH CAMPUS.**

Please count each patient only once. The number of patients in this table should match the number of PET procedures reported in the "Positron Emission Tomography (PET)" table on page 19.

County	No. of Patients	County	No. of Patients	County	No. of Patients
1. Alamance		37. Gates		73. Person	
2. Alexander		38. Graham		74. Pitt	
3. Alleghany		39. Granville		75. Polk	
4. Anson		40. Greene		76. Randolph	
5. Ashe		41. Guilford		77. Richmond	17
6. Avery		42. Halifax		78. Robeson	40
7. Beaufort		43. Harnett		79. Rockingham	1. A
8. Bertie		44. Haywood		80. Rowan	
9. Bladen		45. Henderson		81. Rutherford	
10. Brunswick		46. Hertford		82. Sampson	
11. Buncombe		47. Hoke		83. Scotland	64
12. Burke		48. Hyde		84. Stanly	
13. Cabarrus		49. Iredell		85. Stokes	
14. Caldwell		50. Jackson		86. Surry	
15. Camden		51. Johnston		87. Swain	
16. Carteret		52. Jones		88. Transylvania	
17. Caswell		53. Lee		89. Tyrrell	
18. Catawba		54. Lenoir		90. Union	
19. Chatham		55. Lincoln		91. Vance	
20. Cherokee		56. Macon		92. Wake	
21. Chowan		57. Madison		93. Warren	
22. Clay		58. Martin		94. Washington	
23. Cleveland		59. McDowell		95. Watauga	
24. Columbus		60. Mecklenburg		96. Wayne	
25. Craven		61. Mitchell		97. Wilkes	
26. Cumberland	2	62. Montgomery		98. Wilson	
27. Currituck		63. Moore	3	99. Yadkin	
28. Dare		64. Nash		100. Yancey	
29. Davidson		65. New Hanover			
30. Davie		66. Northampton		101. Georgia	
31. Duplin		67. Onslow		102. South Carolina	41
32. Durham		68. Orange		103. Tennessee	
33. Edgecombe		69. Pamlico		104. Virginia	
34. Forsyth		70. Pasquotank		105. Other States	
35. Franklin		71. Pender		106. Other	
36. Gaston		72. Perquimans		Total No. of Patients	168

Patient Origin – Linear Accelerator Treatment

In an effort to document patterns of utilization of linear accelerators in North Carolina, hospitals are asked to provide the county of residence for patients served on linear accelerators in your facility. Report the number of patients who receive radiation oncology treatment on equipment (linear accelerators, CyberKnife®, but not Gamma Knife®) listed in Section 11 of this application. Patients shall be counted once if they receive one course of treatment and more if they receive additional courses of treatment. For example, one patient who receives one course of treatment counts as one, and one patient who receives three courses of treatment counts as three. Submit one record for the licensed hospital. **DO NOT SUBMIT SEPARATE RECORDS FOR EACH CAMPUS.**

The number of patients reported here should match the number of patients reported in Section 11.a. on page 21 of this application.

County	No. of Patients	County	No. of Patients	County	No. of Patients
1. Alamance		37. Gates		73. Person	
2. Alexander		38. Graham		74. Pitt	
3. Alleghany		39. Granville		75. Polk	
4. Anson	1	40. Greene		76. Randolph	
5. Ashe		41. Guilford		77. Richmond	15
6. Avery		42. Halifax		78. Robeson	48
7. Beaufort		43. Harnett		79. Rockingham	
8. Bertie		44. Haywood		80. Rowan	
9. Bladen		45. Henderson		81. Rutherford	
10. Brunswick		46. Hertford		82. Sampson	
11. Buncombe		47. Hoke		83. Scotland	82
12. Burke		48. Hyde		84. Stanly	
13. Cabarrus		49. Iredell		85. Stokes	
14. Caldwell		50. Jackson		86. Surry	
15. Camden		51. Johnston		87. Swain	
16. Carteret	9	52. Jones		88. Transylvania	
17. Caswell		53. Lee		89. Tyrrell	
18. Catawba		54. Lenoir		90. Union	
19. Chatham		55. Lincoln		91. Vance	
20. Cherokee		56. Macon		92. Wake	
21. Chowan		57. Madison		93. Warren	
22. Clay		58. Martin		94. Washington	
23. Cleveland		59. McDowell		95. Watauga	
24. Columbus	1	60. Mecklenburg		96. Wayne	
25. Craven		61. Mitchell		97. Wilkes	
26. Cumberland	ŀ	62. Montgomery		98. Wilson	
27. Currituck		63. Moore	2	99. Yadkin	
28. Dare		64. Nash	<u> </u>	100. Yancey	
29. Davidson		65. New Hanover			
30. Davie		66. Northampton		101. Georgia	
31. Duplin		67. Onslow		102. South Carolina	41
32. Durham		68. Orange		103. Tennessee	
33. Edgecombe		69. Pamlico		104. Virginia	
34. Forsyth		70. Pasquotank		105. Other States	
35. Franklin		71. Pender		106. Other	
36. Gaston		72. Perquimans		Total No. of Patients	192

Patient Origin - Psychiatric and Substance Use Disorder

Submit one record for the licensed hospital. **DO NOT SUBMIT SEPARATE RECORDS FOR EACH CAMPUS.**

Complete the following table below for inpatient Days of Care for beds reported under Section .5200 on pages 23-24. Days of care reported here must match days of care reported on page 6 (D-4 and D-5).

County of			iatric Treat Days of Care		Substance Use Disorder Treatment Days of Care					
Patient Origin	Age < 6	Age 6-12	r	Age 18 +	Total	Age < 6	Age 6-12	Age 13-17	Age 18 +	Total
Example: Wake		5	8	30	43		E. State	10	2	12
1. Alamance										
2. Alexander										
3. Alleghany										
4. Anson										
5. Ashe										
6. Avery										
7. Beaufort										
8. Bertie										
9. Bladen										
10. Brunswick										
11. Buncombe										
12. Burke										
13. Cabarrus				-						
14. Caldwell										
15. Camden										
16. Carteret										
17. Caswell										
18. Catawba										
19. Chatham										
20. Cherokee										
21. Chowan										
22. Clay										
23. Cleveland										
24. Columbus										
25. Craven										
26. Cumberland										
27. Currituck										
28. Dare										
29. Davidson										1
30. Davie									·	
31. Duplin										
32. Durham	1									
33. Edgecombe										
34. Forsyth										
35. Franklin										-
36. Gaston										
37. Gates										
38. Graham										
39. Granville										
40. Greene										
41. Guilford										
42. Halifax										
43. Harnett										

Continued on next page

2021 Renewal Application for Hospital: Scotland Memorial Hospital

All responses should pertain to October 1, 2019 through September 30, 2020.

County of		Psych I	iatric Treat Days of Care	ment	Substance Use Disorder Treatment Days of Care					
Patient Origin	Age < 6	Age 6-12	Age 13-17	Age 18 +	Total	Age < 6	Age 6-12	Age 13-17	Age 18 +	Tota
44. Haywood						í —				
45. Henderson										
46. Hertford					1		°			
47. Hoke					í					
48. Hyde										
49. Iredell										
50. Jackson										
51. Johnston										
52. Jones										
53. Lee										
54. Lenoir										-
55. Lincoln										1
56. Macon										
57. Madison										
58. Martin										
59. McDowell										
60. Mecklenburg										
61. Mitchell										
62. Montgomery										
63. Moore										
64. Nash										
65. New Hanover										
66. Northampton										
67. Onslow										
68. Orange										_
69. Pamlico										_
70. Pasquotank										
70. Pasquotank 71. Pender										
71. Pender 72. Perquimans										_
73. Person										
74. Pitt 75. Polk										
76. Randolph										_
77. Richmond 78. Robeson										
79. Rockingham										_
80. Rowan										
81. Rutherford										
82. Sampson										
83. Scotland										
84. Stanly										
85. Stokes										
86. Surry										
87. Swain										
88. Transylvania										
89. Tyrrell										
90. Union										
91. Vance										
92. Wake										

Continued on next page

2021 Renewal Application for Hospital: Scotland Memorial Hospital

All responses should pertain to October 1, 2019 through September 30, 2020.

County of Patient Origin	Psychiatric Treatment Days of Care					Substance Use Disorder Treatment Days of Care				
	Age < 6	Age 6-12	Age 13-17	Age 18 +	Total	Age < 6	Age 6-12	Age 13-17	Age 18 +	Total
93. Warren								Ì		
94. Washington										
95. Watauga										
96. Wayne										
97. Wilkes										
98. Wilson										
99. Yadkin										
100. Yancey										
101. Other States										
102. Other										
TOTAL								より対		

This license renewal application must be completed and submitted to the Acute and Home Care Licensure and Certification Section, Division of Health Service Regulation prior to the issuance of a 2021 hospital license.

AUTHENTICATING SIGNATURE: The undersigned submits application for the year 2021 in accordance with Article 5, Chapter 131E of the General Statutes of North Carolina, and subject to the rules and codes adopted thereunder by the North Carolina Medical Care Commission (10A NCAC 13B), and certifies the accuracy of this information.

Signature: My C.Wa	Date: 1/15/21
PRINT NAME OF APPROVING OFFICIAL Gregory C. Wood	

Please be advised, the license fee <u>must</u> accompany the completed license renewal application and be submitted to the Acute and Home Care Licensure and Certification Section, Division of Health Service Regulation, <u>prior</u> to the issuance of a hospital license.

COVID-19 Addendum to Hospital License Renewal Application

This special section for the 2021 License Renewal Application seeks additional information regarding the hospital's experience with COVID-19, beyond what the hospital may have provided to other agencies or reporting systems. This data will assist Healthcare Planning in projecting the need for various services in the 2022 State Medical Facilities Plan.

Submit one record for each licensed hospital. Do not submit a record for each hospital campus. If you do not know a specific date, please enter your best estimate. The facilities/services covered in this addendum are limited to those in this LRA. Do not provide information for facilities owned or operated by the health system, but that are not part of <u>this</u> LRA.

In the sections below, a *COVID* or *COVID-19 patient* is defined as a patient with a "confirmed diagnosis of the 2019 novel coronavirus disease (COVID-19) as documented by the provider, documentation of a positive COVID-19 test result, or a presumptive positive COVID-19 test result..., [that is,] a diagnosis code of U07.1, COVID-19" (https://www.cdc.gov/nchs/data/icd/COVID-19-guidelines-final.pdf).

For questions regarding this section, contact Healthcare Planning at 919-855-3865

Unless otherwise specified, please enter data relevant for time period ending September 30, 2020.

COVID-A. Emergency Services and Observation Beds (including temporary ED and temporary observation beds)

1.	Date first COVID patient was seen in the Emergency Department (mm/dd):	3/23/20
2.	Check if hospital increased the number of observation beds due to COVID-19?	
3.	Total number of COVID patients seen in the Emergency Department:	605

COVID-B. Inpatient Services (Including Intensive Care Units)

COV.	ID-B. Inpatient Services (Including Intensive Care Units)	
1.	Date first COVID patient was admitted as an inpatient (mm/dd):	327/20
2.	Check if hospital received Licensure approval for expansion beds due to COVID. If not, go to item 3:	
	Enter total number of expansion beds approved:	
	Total number of expansion beds ever made <i>available for use</i> due to COVID. Count each bed only once. (<i>Available for use</i> means that the beds have been staffed, and approved to serve patients. Expansion beds may or may not be used exclusively for COVID patients, not all beds may have been made available for use at the same time, and not all beds may have been in use for the entire time through 9/30/2020. The number of beds made <i>available for use</i> may not match the number of expansion beds approved by Acute and Home Care Licensure):	
	Date expansion beds first served patients (mm/dd):	
	Number of expansion beds still available for use (COVID/non-COVID patients) on 9/30/2020:	
3.	Total number of inpatient admissions with a COVID diagnosis:	245
4.	Days of care (including ICU) in expansion beds (if any) and standard licensed inpatient acute care beds:	
	Total days of care in expansion beds for COVID patients:	
	Total days of care in expansion beds for non-COVID patients:	
	Total days of care in standard (non-expansion) beds for COVID patients:	1748
	Total days of care in standard (non-expansion) beds for non-COVID patients:	18,952
5.	Check if hospital suspended elective inpatient admissions due to COVID:	
	Enter the date on which elective inpatient admissions were suspended (mm/dd):	3120
	Check if elective inpatient admissions resumed by 9/30/2020:	V
	If checked, enter the date on which elective inpatient admissions resumed (mm/dd):	5120

COVID-C. Inpatient Surgery (excluding C-sections) Performed in Licensed Operating Rooms (ORs)

1.	Check if the facility suspended inpatient elective surgeries in licensed ORs:	
	If checked, beginning date of suspension (mm/dd): $3/18/20$	
	Check if elective surgeries resumed by 9/30/2020:	
	If checked, date elective surgeries resumed (mm/dd): 05/04/20	
2.	Regardless of whether the facility formally suspended elective surgeries, enter the total number of outpatient surgical cases between 4/1/2020 and 9/30/2020 (Count each patient undergoing surgery as one case regardless of the number of surgical procedures performed while the patient was having surgery.):	643
3.	Average case time* from 10/1/2019 - 3/31/2020 (in minutes):	100
4.	Average case time* from 4/1/2020 - 9/30/2020 (in minutes):	90
5.	Check if the facility has ever set aside at least one inpatient or shared OR (excluding C-section ORs) to be used exclusively to perform surgery on patients diagnosed with COVID or suspected to have COVID.	
	If so, how many ORs were set aside?	
	Check if the room was still set aside on 9/30/2020:	

* Case Time = Time from Room Set-up Start to Room Clean-up Finish. Definition 2.4 from the "Procedural Times Glossary" of the AACD, as approved by ASA, ACS, and AORN. <u>NOTE</u>: This definition includes all of the time for which a given procedure requires an OR. It allows for the different duration of Room Set-up and Room Clean-up Times that occur because of the varying supply and equipment needs for a particular procedure. Case time includes time needed for airborne contaminant removal Case time should include time needed for airborne contaminant removal or other procedures implemented due to COVID (https://www.cdc.gov/infectioncontrol/guidelines/environmental/appendix/air.html#tableb1).

COVID-D. Outpatient/Ambulatory Surgery Performed in Licensed Operating Rooms (ORs)

1.	Check if the facility suspended outpatient/ambulatory elective surgeries in licensed ORs:	
	If checked, beginning date of suspension (mm/dd): $3/18/20$	
	Check if elective surgeries resumed by 9/30/2020:	R R
	If checked, date elective surgeries resumed (mm/dd): $5/4/20$	
2.	Regardless of whether the facility formally suspended elective surgeries, enter the total number of outpatient surgical cases between 4/1/2020 and 9/30/2020 (Count each patient undergoing surgery as one case regardless of the number of surgical procedures performed while the patient was having surgery.):	156
3.	Average case time (see definition, above) from 10/1/2019 - 3/31/2020 (in minutes):	63
4.	Average case time (see definition, above) from 4/1/2020 - 9/30/2020 (in minutes):	53
5.	Check if the facility has ever set aside at least one outpatient/ambulatory OR to be used exclusively to perform surgery on patients diagnosed with COVID or suspected to have COVID.	
	If so, how many ORs were set aside?	
	Check if at least one room was still set aside on 9/30/2020:	

COVID-E Telemedicine/Telehealth

1.	Check if the hospital increased use or provision of telemedicine/telehealth services or initiated	
	use or provision of telemedicine/telehealth in new areas due to COVID:	
	If checked above, indicate areas in which telemedicine/telehealth services changed:	
	Increased Use Initiated New Use	
	Emergency Department	
	Imaging	
_	Other service(s) Specify: Hospitalist virtual service on progressive care unit.	
L	care unit.	

COVID-F. Magnetic Resonance Imaging (MRI)

OV.			ce Imaging (I						
1.	Check if the hospital or a free-standing imaging center on the hospital's license suspended								
	elective inpatient and/or outpatient MRIs:								
	If check	ed, beginning	date of suspe	nsion (mm/de	d):				
	Check i	f elective outp	atient MRIs r	esumed by 9/	/30/2020:				
	If check	ed, date electi	ive MRIs resu	med (mm/dd):				
2.	Regardless of whether the hospital formally suspended elective MRIs, enter the total number of M						MRI		
	procedures performed between 4/1/2020 and 9/30/2020 in the table below (An MRI procedure is de						efined as a		
	single discrete	MRI study of	one patient [sin	gle CPT-code	d procedure]. A	n MRI study m	eans one or more	scans relative	
		single discrete MRI study of one patient [single CPT-coded procedure]. An MRI study means one or more scans relative to a single diagnosis or symptom.):							
Procedures 4/1/20-9/30/20 only		Inpatient Procedures*			Outpatient Procedures*				
		With Contrast or Sedation	Without Contrast or Sedation	TOTAL Inpatient	With Contrast or Sedation	Without Contrast or Sedation	TOTAL Outpatient	TOTAL Procedures	
Fixed		29	165	194	342	779	1121	1315	
1	bile formed only his site)								
TOTAL		29	165	194	342	779	1121	1315	

COVID-G. Positron Emission Tomography (PET)

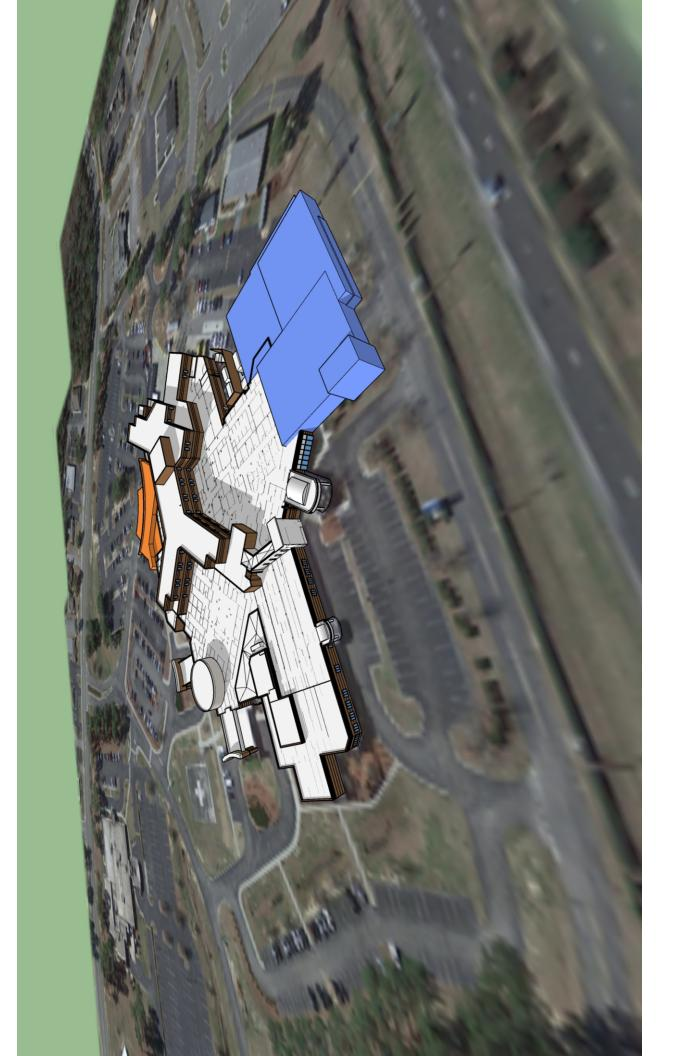
1.	Check if the hospital or a hospital-owned imaging center (i.e., on the hospital's licens	se) suspended	
	elective inpatient and/or outpatient PET procedures:		
	If checked, beginning date of suspension (mm/dd):		
	Check if elective outpatient PET resumed by 9/30/2020:		
	If checked, date elective PET resumed (mm/dd):		
2.	Regardless of whether the hospital formally suspended elective PET procedures, enter the total number of PET procedures performed between 4/1/2020 and 9/30/2020 (A PET <i>procedure</i> means a single discrete study of one patient involving one or more PET scans. PET scan means an image-scanning sequence derived from a single	Inpatient Fixed O	Inpatient Mobile Ø
	administration of a PET radiopharmaceutical, equated with a single injection of the tracer. One or more PET scans comprise a PET procedure):	Outpatient Fixed	Outpatient Mobile
		\cup	7.1

COVID-H. Cardiac Catheterization Procedures

1.	Check if the hospital suspended elective diagnostic or interventional cardiac catheterization	R
	procedures due to COVID:	
	If checked, beginning date of suspension (mm/dd): $O3/27/2O$	
	Check if elective procedures resumed by 9/30/2020:	Y
	If checked, date elective procedures resumed (mm/dd): 05/04/20	
2.	Regardless of whether the hospital formally suspended elective cardiac catheterization	Diagnostic
	procedures, enter the total number of diagnostic and interventional cardiac catheterization procedures (adult and pediatric) performed between 4/1/2020 and 9/30/2020 (A <i>procedure</i> is	152
	defined as one visit or trip by a patient to a catheterization laboratory for a single or multiple catheterizations. Count each visit only once, regardless of the number of diagnostic, interventional, and/or	Interventional
	EP catheterizations performed during that visit. For example, if a patient has both a diagnostic and an interventional procedure in one visit, count it as one interventional procedure. See page 10 for definitions of diagnostic and interventional procedures.):	48

1. CI	Linear Accelerator (LINAC) neck if the hospital suspended either elective or any other LINAC procedures due to COVID:	
	If checked, beginning date of suspension (mm/dd):	
	Check if all types of procedures resumed by 9/30/2020:	
	If checked, date all types of procedures resumed (mm/dd):	
2. Re	egardless of whether the hospital formally suspended any types of LINAC procedures, enter the total	number of
	ocedures performed between 4/1/2020 and 9/30/2020 in the table below:	indimoet of
P1		In I
CPT Code	Description	Procedure 4/1/20- 9/30/20 only
	Simple Treatment Delivery	
77401	Radiation treatment delivery	
77402	Radiation treatment delivery (<=5 MeV)	
77403	Radiation treatment delivery (6-10 MeV)	
77404	Radiation treatment delivery (11-19 MeV)	
77406	Radiation treatment delivery (>=20 MeV)	
	Intermediate Treatment Delivery	
77407	Radiation treatment delivery (<=5 MeV)	
7408	Radiation treatment delivery (6-10 MeV)	
77409	Radiation treatment delivery (11-19 MeV)	
7411	Radiation treatment delivery (>=20 MeV)	
	Complex Treatment Delivery	
7412	Radiation treatment delivery (<=5 MeV)	766
7413	Radiation treatment delivery (6-10 MeV)	
77414	Radiation treatment delivery (11-19 MeV)	
77416	Radiation treatment delivery (>= 20 MeV)	
	Other Treatment Delivery Not Included Above	r
77418	Intensity modulated radiation treatment (IMRT) delivery and/or CPT codes 77385 and/or 77386 and/or G6015	
77372	Radiation treatment delivery, stereotactic radiosurgery (SRS), complete course of treatment of cranial lesion(s) consisting of 1 session; linear accelerator	
77373	Stereotactic body radiation therapy, treatment delivery, per fraction to 1 or more lesions, including image guidance, entire course not to exceed 5 fractions	25
G0339	(Image-guided) robotic linear accelerator-based stereotactic radiosurgery in one session or first fraction	
G0340	(Image-guided) robotic linear accelerator-based stereotactic radiosurgery, fractionated treatment, 2nd-5th fraction	
	Intraoperative radiation therapy (conducted by bringing the anesthetized patient down to the LINAC)	
	Pediatric Patient under anesthesia	
	Limb salvage irradiation	
	Hemibody irradiation	
	Total body irradiation	
maging	Procedures Not Included Above	
77417	Additional field check radiographs	35
	Total Procedures – Linear Accelerators	826
	NTICATING SIGNATURE: The undersigned submits the COVID-19 Addendum as part of the information. License Renewal Application and certifies the accuracy of this information. e:	2021
INT NAM	E OF APPROVING OFFICIAL	
	Gregory C. Wood	
	2020	Page 40





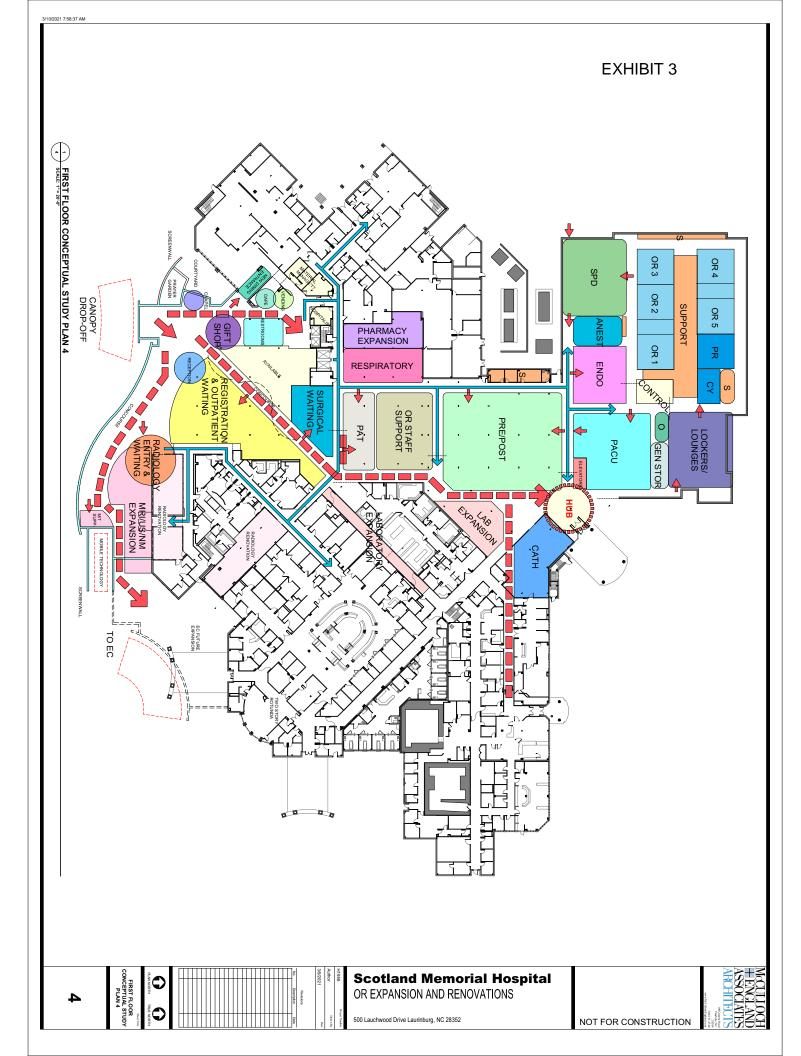



EXHIBIT 4



Department of Health and Human Services Division of Health Service Regulation

CERTIFICATE OF NEED

for

Project Identification Number #N-7805-07

FID #061346

ISSUED TO: Scotland Memorial Hospital and Scotland MOB, LLC 500 Lauchwood Drive Laurinburg, NC 28352-5599

Pursuant to N.C. Gen. Stat. § 131E-175, et. seq., the North Carolina Department of Health and Human Services hereby authorizes the person or persons named above (the "certificate holder") to develop the certificate of need project identified above. The certificate holder shall develop the project in a manner consistent with the representations in the project application and with the conditions contained herein and shall make good faith efforts to meet the timetable contained herein. The certificate holder shall not exceed the maximum capital expenditure amount specified herein during the development of this project, except as provided by N.C. Gen. Stat. § 131E-176(16)e. The certificate holder shall not transfer or assign this certificate to any other person except as provided in N.C. Gen. Stat. § 131E-189(c). This certificate is valid only for the scope, physical location, and person(s) described herein. The Department may withdraw this certificate pursuant to N.C. Gen. Stat. § 131E-189 for any of the reasons provided in that law.

SCOPE: Acquire a fixed Magnetic Resonance Imaging Scanner and install it in the Urgent Outpatient Imaging Clinic/ Scotland County

CONDITIONS: See Reverse Side

PHYSICAL LOCATION: Scotland Memorial Hospital, Inc. 500 Lauchwood Drive Laurinburg, NC 28352-5599

MAXIMUM CAPITAL EXPENDITURE: \$2,373,998

TIMETABLE: See Notes Attached

FIRST PROGRESS REPORT DUE: October 15th, 2009

This certificate is effective as of the 17th day of July, 2009

Chief/Certificate of Need/Section Division of Health Service Regulation

CONDITIONS:

- 1. Scotland Memorial Hospital, Inc. and Scotland MOB, LLC shall materially comply with all representations made in their certificate of need application identified as Project I.D. #N-8705-07, and the supplemental documents provided to the Agency on May 8, May 21, and June 10, 2009. In those instances in which any of these representations conflict, Scotland Memorial Hospital, Inc. and Scotland MOB, LLC shall materially comply with the representations in the last made documents.
- 2. Scotland Memorial Hospital, Inc. and Scotland MOB, LLC shall not acquire, as part of this project, any equipment that is not included in the project's proposed capital expenditure in Section VIII of the application or that would otherwise require a certificate of need.

TIMETABLE:

Contract Award	March 1, 2010
Order Equipment	February 1, 2010
50% Completion	
Completion of Construction	
Offering of Service	

EXHIBIT 5 - EQUIPMENT COMPARISON

	EXISTING EQUIPMENT	REPLACEMENT EQUIPMENT
Type (e.g., Cardiac Catheterization, Gamma Knife [®] , Heart-lung bypass machine, Linear Accelerator, Lithotriptor, MRI, PET, Simulator, CT Scanner, Other Major Medical Equipment)	MRI Scanner	MRI Scanner
Manufacturer	Toshiba	Siemens
Model number	Titan	Magneton Sola
Other method of identifying the equipment (e.g., Room #, Serial Number, VIN #)	Serial # 53A0892009	Unavailable at this time
Is the equipment mobile or fixed?	Fixed	Fixed
Date of acquisition	2010	Proposed 2022
Was the existing equipment new or used when acquired? / Is the replacement equipment new or used?	New	New
Total projected capital cost of the project <attach a="" capital="" cost="" form="" projected="" signed=""></attach>	NA	Detailed cost not yet available but expected to exceed \$2,000,000
Total cost of the equipment	\$2,373,998	\$1,850,000
Location of the equipment <attach a="" equipment="" for="" if="" mobile="" necessary="" separate="" sheet=""></attach>	Main Hospital	Main Hospital
Document that the existing equipment is currently in use	See p. 17 of Exhibit 1 to Exemption Notice Letter	NA
Type of procedures performed on the existing equipment <attach a="" if="" necessary="" separate="" sheet=""></attach>	MRI scans	NA
Type of procedures the replacement equipment will perform <attach a="" if="" necessary="" separate="" sheet=""></attach>	NA	MRI scans

From:	Tanya, Saporito
То:	<u>Waller, Martha K</u>
Subject:	FW: [External] Scotland Memorial Hospital Notice of Exemption for Main Campus Renovation and MRI Replacement
Date:	Wednesday, April 28, 2021 5:04:07 PM
Attachments:	image001.png
	121393276 4 Scotland OR Renovations Exemption notice letter-C2.PDF

Tanya Saporito, J.D. Project Analyst <u>Division of Health Service Regulation</u>, Certificate of Need <u>NC Department of Health and Human Services</u>

Help protect your family and neighbors from COVID-19. <u>Know the 3 Ws. Wear. Wait. Wash.</u> #StayStrongNC and get the latest at <u>nc.gov/covid19</u>

Office: 919-855-3873 Tanya.saporito@dhhs.nc.gov

809 Ruggles Drive, Edgerton Building 2704 Mail Service Center Raleigh, NC 27699-2704

Twitter | Facebook | YouTube | LinkedIn

From: Harris, Terri <TJHarris@foxrothschild.com>

Sent: Wednesday, April 28, 2021 4:44 PM

To: Pittman, Lisa <lisa.pittman@dhhs.nc.gov>; Tanya, Saporito <tanya.saporito@dhhs.nc.gov>
Cc: Bill (William R, II) Purcell (wrp@purcell-law.net) <wrp@purcell-law.net>
Subject: [External] Scotland Memorial Hospital Notice of Exemption for Main Campus Renovation

and MRI Replacement

CAUTION: External email. Do not click links or open attachments unless you verify. Send all suspicious email as an attachment to <u>Report Spam.</u>

Hi Lisa and Tanya – I hope you are both well. Please see the attached letter on behalf of Scotland Memorial Hospital. If you have questions, please let me know. We look forward to receiving your response and hope that you will be able to expedite your response, as requested in the conclusion of my letter, to facilitate the bond financing process.

Kind regards.

Terri Harris Partner Fox Rothschild LLP

New Street Address as of 7/1/2020:

230 N Elm Street Suite 1200 Greensboro, NC 27401 (336) 378-5383 - direct TJHarris@foxrothschild.com www.foxrothschild.com



This email contains information that may be confidential and/or privileged. If you are not the intended recipient, or the employee or agent authorized to receive for the intended recipient, you may not copy, disclose or use any contents in this email. If you have received this email in error, please immediately notify the sender at Fox Rothschild LLP by replying to this email and delete the original and reply emails. Thank you.

Email correspondence to and from this address is subject to the North Carolina Public Records Law and may be disclosed to third parties by an authorized State official. Unauthorized disclosure of juvenile, health, legally privileged, or otherwise confidential information, including confidential information relating to an ongoing State procurement effort, is prohibited by law. If you have received this email in error, please notify the sender immediately and delete all records of this email.